# Alaska's Exports to China

## Alaska's goods and services exports to China supported 4,280 American jobs in 2022.

### Goods

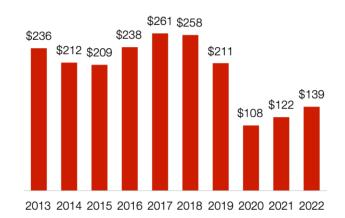
(\$ billion)



Growth (2022-2023): +8%

### Services

(\$ million)



Growth (2021-2022): +15%



### Top Goods Export Markets, 2023

1. China	\$1.2 billion
2. Japan	\$710 million
3. Korea	\$702 million
4. Australia	\$602 million
5. Canada	\$596 million

## Top Goods Exports to China, 2023

1. Marine products	\$453 million
2. Metal ores	\$276 million
3. Oil & gas	\$250 million
4. Aerospace products & parts	\$134 million
5. Timber & logs	\$45 million

22% of Alaska's global goods exports went to China in 2023

### **Top Services Export Markets, 2022**

1. Korea	\$611 million
2. Japan	\$314 million
3. China	\$139 million
4. Hong Kong	\$90 million
5. Canada	\$82 million

### **Top Services Exports to China, 2022**

1. Air freight & port services	\$112 million
2. Misc. personal & recreational	\$4.7 million
3. Ocean freight & port services	\$4.0 million
4. Education	\$3.3 million
5. Trademark royalties	\$2.5 million

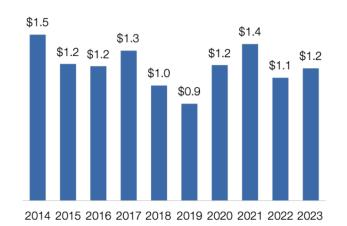
7% of Alaska's global services exports went to China in 2022



# Alaska's At-Large District **Exports to China**

Alaska's At-Large District goods and services exports to China supported 4,280 American jobs in 2022.

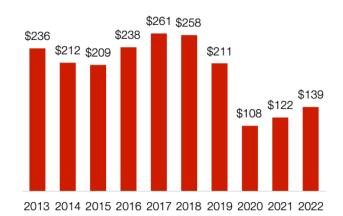
### Goods (\$ billion)



Growth (2022-2023): +8%

### Services

(\$ million)



Growth (2021-2022): +15% 1



### **Top Goods Export Markets, 2023**

1. China	\$1.2 billion
2. Japan	\$710 million
3. Korea	\$702 million
4. Australia	\$602 million
5. Canada	\$596 million

### **Top Goods Exports to China, 2023**

1. Marine products		\$453 million
2. Metal ores		\$276 million
3. Oil & gas		\$250 million
4. Aerospace produ	cts & parts	\$134 million
5. Timber & logs		\$45 million

22% of AK-AL global goods exports went to China in 2023

### Top Services Export Markets, 2022

. Up UU. 1.UUU =/	
1. Korea	\$611 million
2. Japan	\$314 million
3. China	\$139 million
4. Hong Kong	\$90 million
5. Canada	\$82 million

### **Top Services Exports to China, 2022**

1. Air freight & port services	\$112 million
2. Misc. personal & recreational	\$4.7 million
3. Ocean freight & port services	\$4.0 million
4. Education	\$3.3 million
5. Trademark royalties	\$2.5 million

7% of AK-AL global services exports went to China in 2022

