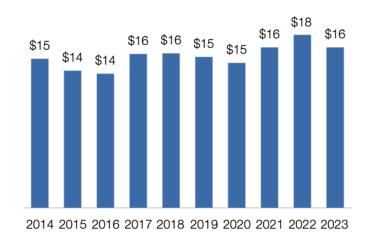
California's Exports to China

California's goods and services exports to China supported 125,650 American jobs in 2022.

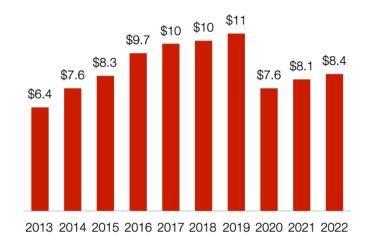
Goods (\$ billion)



Change (2022-2023): -7% -

Services

(\$ billion)



Growth (2021-2022): +4% 1



Top Goods Export Markets, 2023

\$33 billion
\$19 billion
\$16 billion
\$10 billion
\$9.3 billion

Top Goods Exports to China, 2023

1. Navigational & meas. instruments	\$1.6 billion
2. Motor vehicles	\$1.4 billion
3. Industrial machinery	\$1.2 billion
4. Semiconductors & components	\$1.1 billion
5. Fruits & tree nuts	\$931 million

9% of California's global goods exports went to China in 2023

Top Services Export Markets, 2022

1. Ireland	\$21 billion
2. United Kingdom	\$15 billion
3. Canada	\$13 billion
4. Switzerland	\$13 billion
6. China	\$8.4 billion

Top Services Exports to China, 2022

1. Education	\$1.9 billion
2. Royalties from industrial processes	\$1.3 billion
3. Ocean freight & port services	\$787 million
4. Software distribution royalties	\$760 million
5. Computer software services	\$413 million

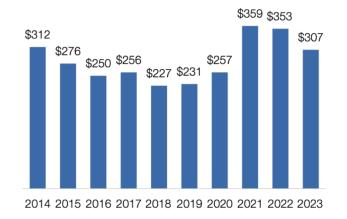
5% of California's global services exports went to China in 2022



California's 1st District **Exports to China**

California's 1st District goods and services exports to China supported 2,280 American jobs in 2022.

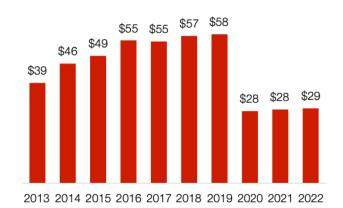
Goods (\$ million)



Change (2022-2023): -13% -

Services

(\$ million)



Growth (2021-2022): +1%



Top Goods Export Markets, 2023

1. Mexico	\$497 million
2. Canada	\$458 million
3. China	\$307 million
4. Japan	\$262 million
5. India	\$181 million

Top Goods Exports to China, 2023

1. Fruits & tree nuts	\$103 million
2. Misc. crops	\$92 million
3. Oilseeds & grains	\$11 million
4. Industrial machinery	\$9.8 million
5. Motor vehicles	\$7.2 million

10% of CA-1 global goods exports went to China in 2023

Top Services Export Markets, 2022

1. United Kingdom	\$70 million
2. Canada	\$64 million
3. Mexico	\$52 million
4. Ireland	\$50 million
7. China	\$29 million

Top Services Exports to China, 2022

1. Education	\$4.9 million
2. Royalties from industrial processes	\$3.3 million
3. Misc. personal & recreational	\$2.7 million
4. Misc. business, prof. & tech.	
services	\$2.5 million
5. Personal travel & tourism	\$2.2 million

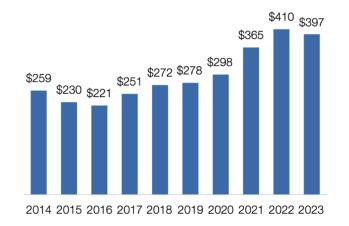
4% of CA-1 global services exports went to China in 2022



California's 2nd District **Exports to China**

California's 2nd District goods and services exports to China supported 2,170 American jobs in 2022.

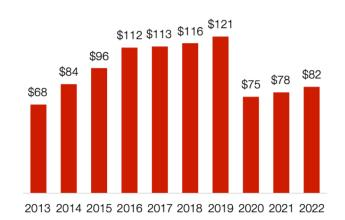
Goods (\$ million)



Change (2022-2023): -3%

Services

(\$ million)



Growth (2021-2022): +6% 1



Top Goods Export Markets, 2023

1. Mexico	\$588 million
2. Canada	\$499 million
3. China	\$397 million
4. Japan	\$239 million
5. Korea	\$231 million

Top Goods Exports to China, 2023

1. Comm. & serv. industry machinery	\$58 million
2. Fruits & tree nuts	\$55 million
3. Pharmaceuticals & medicines	\$42 million
4. Basic chemicals	\$42 million
5. Navigational & meas. instruments	\$30 million

11% of CA-2 global goods exports went to China in 2023

Top Services Export Markets, 2022

1. Ireland	\$344 million
2. Switzerland	\$216 million
3. U.K. Caribbean	\$212 million
4. United Kingdom	\$161 million
11. China	\$82 million

Top Services Exports to China, 2022

1. Royalties from industrial processes	\$28 million
2. Software distribution royalties	\$14 million
3. Misc. personal & recreational	\$4.8 million
4. Business mgmt. & consulting	\$4.7 million
5. Misc. business, prof. & tech.	
services	\$3.8 million

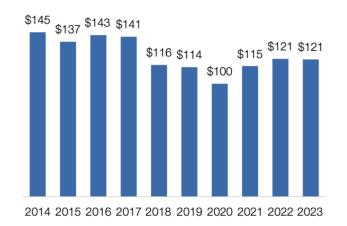
3% of CA-2 global services exports went to China in 2022



California's 3rd District **Exports to China**

California's 3rd District goods and services exports to China supported 900 American jobs in 2022.

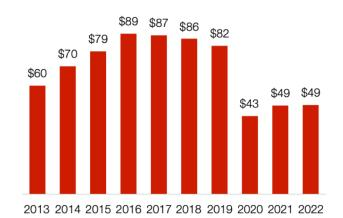
Goods (\$ million)



Change (2022-2023): 0%

Services

(\$ million)



Growth (2021-2022): +1% 1



Top Goods Export Markets, 2023

1. Mexico	\$248 million
2. Canada	\$217 million
3. China	\$121 million
4. Korea	\$74 million
5. Japan	\$61 million

Top Goods Exports to China, 2023

1. Motor vehicles	\$24 million
2. Industrial machinery	\$15 million
3. Comm. & serv. industry machinery	\$11 million
4. Fruits & tree nuts	\$7.2 million
5. Misc. crops	\$7.2 million

10% of CA-3 global goods exports went to China in 2023

Top Services Export Markets. 2022

1. Ireland	\$163 million
2. United Kingdom	\$136 million
3. Canada	\$128 million
4. Switzerland	\$105 million
11. China	\$49 million

Top Services Exports to China, 2022

1. Misc. personal & recreational	\$7.2 million
2. Business mgmt. & consulting	\$6.8 million
3. Royalties from industrial processes	\$3.8 million
4. Computer software services	\$3.7 million
5. Credit-related services	\$3.4 million

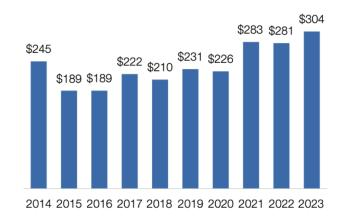
3% of CA-3 global services exports went to China in 2022



California's 4th District **Exports to China**

California's 4th District goods and services exports to China supported 3,000 American jobs in 2022.

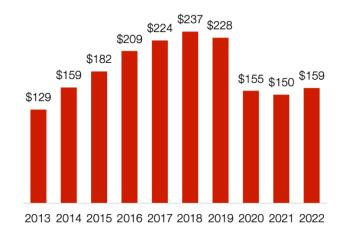
Goods (\$ million)



Growth (2022-2023): +8% 1

Services

(\$ million)



Growth (2021-2022): +6%



Top Goods Export Markets, 2023

1. Canada	\$634 million
2. Mexico	\$502 million
3. China	\$304 million
4. Japan	\$252 million
5. Korea	\$187 million

Top Goods Exports to China, 2023

1. Fruits & tree nuts		\$83 million
2. Misc. crops		\$26 million
3. Beverages		\$23 million
4. Motor vehicles		\$20 million
5. Comm. & serv. inc	dustry machinery	\$16 million

9% of CA-4 global goods exports went to China in 2023

Top Services Export Markets, 2022

1. China	\$159 million
2. India	\$101 million
3. Canada	\$94 million
4. United Kingdom	\$79 million
5. Ireland	\$78 million

Top Services Exports to China, 2022

1. Education	\$129 million
2. Royalties from industrial processes	\$7.3 million
3. Personal travel & tourism	\$3.6 million
4. Misc. business, prof. & tech.	
services	\$3.4 million
5. Misc. personal & recreational	\$2.7 million

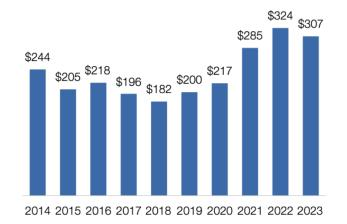
12% of CA-4 global services exports went to China in 2022



California's 5th District **Exports to China**

California's 5th District goods and services exports to China supported 1,880 American jobs in 2022.

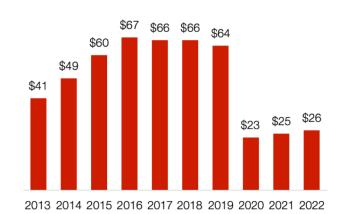
Goods (\$ million)



Change (2022-2023): -5%

Services

(\$ million)



Growth (2021-2022): +6% 1



Top Goods Export Markets, 2023

1. Mexico	\$570 million
2. Canada	\$462 million
3. China	\$307 million
4. Japan	\$198 million
5. Korea	\$170 million

Top Goods Exports to China, 2023

1. Fruits & tree nuts	\$70 million
2. Meat products	\$51 million
3. Basic chemicals	\$28 million
4. Motor vehicles	\$28 million
5. Misc. crops	\$19 million

10% of CA-5 global goods exports went to China in 2023

Top Services Export Markets, 2022

1. Canada	\$75 million
2. United Kingdom	\$73 million
3. Mexico	\$64 million
4. Ireland	\$53 million
8. China	\$26 million

Top Services Exports to China, 2022

1. Misc. personal & recreational	\$3.8 million
2. Personal travel & tourism	\$3.4 million
3. Misc. business, prof. & tech.	
services	\$3.1 million
4. Trademark royalties	\$2.5 million
5. Business mgmt. & consulting	\$1.9 million

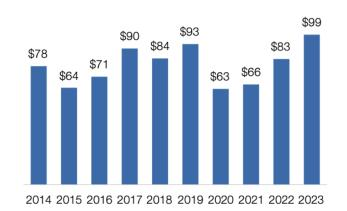
3% of CA-5 global services exports went to China in 2022



California's 6th District **Exports to China**

California's 6th District goods and services exports to China supported 610 American jobs in 2022.

Goods (\$ million)



Growth (2022-2023): +19% 1

Top Goods Export Markets, 2023

1. Canada	\$165 million
2. Mexico	\$157 million
3. China	\$99 million
4. Taiwan	\$44 million
5. Netherlands	\$43 million

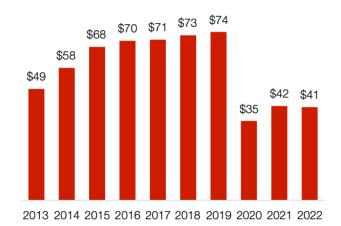
Top Goods Exports to China, 2023

1. Motor vehicles	\$36 million
2. Basic chemicals	\$14 million
3. Computer equipment	\$11 million
4. Medical equipment & supplies	\$11 million
5. Misc. foods	\$7.3 million

11% of CA-6 global goods exports went to China in 2023

Services

(\$ million)



Change (2021-2022): -1%



Top Services Export Markets, 2022

1. Canada	\$145 million
2. Ireland	\$138 million
3. United Kingdom	\$128 million
4. Switzerland	\$94 million
12. China	\$41 million

Top Services Exports to China, 2022

1. Misc. business, prof. & tech.	
services	\$5.8 million
2. Business mgmt. & consulting	\$4.6 million
3. Computer software services	\$4.2 million
4. Credit-related services	\$3.4 million
5. Royalties from industrial processes	\$2.8 million

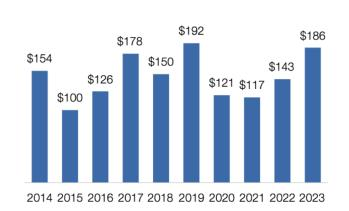
3% of CA-6 global services exports went to China in 2022



California's 7th District **Exports to China**

California's 7th District goods and services exports to China supported 850 American jobs in 2022.

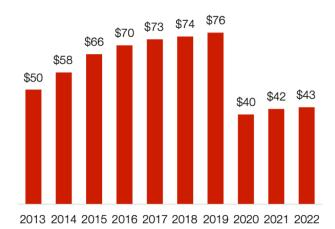
Goods (\$ million)



Growth (2022-2023): +30% 1

Services

(\$ million)



Growth (2021-2022): +2%



Top Goods Export Markets, 2023

1. Mexico	\$313 million
2. Canada	\$232 million
3. China	\$186 million
4. Korea	\$84 million
5. Japan	\$78 million

Top Goods Exports to China, 2023

	,
1. Motor vehicles	\$90 million
2. Basic chemicals	\$18 million
3. Misc. foods	\$13 million
4. Electrical equipment & components	\$8.6 million
5. Electrical equipment	\$6.2 million

13% of CA-7 global goods exports went to China in 2023

Top Services Export Markets, 2022

1. Canada	\$115 million
2. Ireland	\$108 million
3. United Kingdom	\$99 million
4. Switzerland	\$73 million
8. China	\$43 million

Top Services Exports to China, 2022

1. Education	\$9.9 million
2. Business mgmt. & consulting	\$3.6 million
3. Computer software services	\$3.1 million
4. Misc. business, prof. & tech.	
services	\$3.0 million
5. Misc. personal & recreational	\$2.6 million

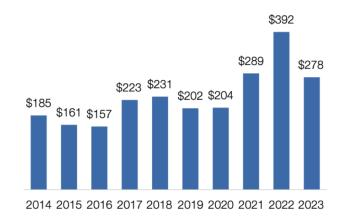
4% of CA-7 global services exports went to China in 2022



California's 8th District **Exports to China**

California's 8th District goods and services exports to China supported 2,410 American jobs in 2022.

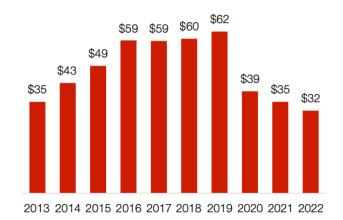
Goods (\$ million)



Change (2022-2023): -29% -

Services

(\$ million)



Change (2021-2022): -10% -



Top Goods Export Markets, 2023

1. Mexico	\$544 million
2. China	\$278 million
3. Canada	\$208 million
4. Chile	\$196 million
5. Singapore	\$180 million

Top Goods Exports to China, 2023

\$146 million
\$43 million
\$19 million
\$12 million
\$7.8 million

10% of CA-8 global goods exports went to China in 2023

Top Services Export Markets, 2022

. op 00. 1.000 <u>-</u> /	
1. Ireland	\$100 million
2. Japan	\$81 million
3. Switzerland	\$75 million
4. United Kingdom	\$71 million
11. China	\$32 million

Top Services Exports to China, 2022

1. Royalties from industrial processes	\$7.9 million
2. Misc. personal & recreational	\$3.2 million
3. Misc. business, prof. & tech.	
services	\$2.2 million
4. Business mgmt. & consulting	\$2.1 million
5. Trademark royalties	\$2.0 million

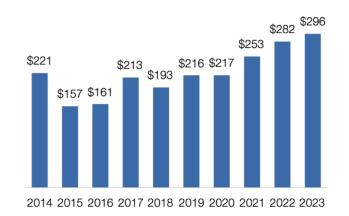
3% of CA-8 global services exports went to China in 2022



California's 9th District **Exports to China**

California's 9th District goods and services exports to China supported 1,740 American jobs in 2022.

Goods (\$ million)



Growth (2022-2023): +5%

Top Goods Export Markets, 2023

	,
1. Mexico	\$520 million
2. Canada	\$385 million
3. China	\$296 million
4. Japan	\$198 million
5. Korea	\$166 million

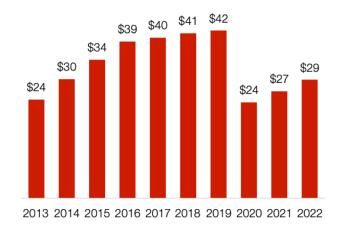
Top Goods Exports to China, 2023

1. Motor vehicles	\$64 million
2. Fruits & tree nuts	\$59 million
3. Misc. crops	\$27 million
4. Industrial machinery	\$26 million
5. Meat products	\$22 million

11% of CA-9 global goods exports went to China in 2023

Services

(\$ million)



Growth (2021-2022): +10%



Top Services Export Markets, 2022

1. Ireland	\$45 million
2. Canada	\$44 million
3. United Kingdom	\$43 million
4. Switzerland	\$35 million
6. China	\$29 million

Top Services Exports to China, 2022

1. Education	\$11 million
2. Misc. business, prof. & tech.	
services	\$3.2 million
3. Operational leasing	\$2.2 million
4. Misc. personal & recreational	\$2.0 million
5. Business mgmt. & consulting	\$2.0 million

5% of CA-9 global services exports went to China in 2022



California's 10th District **Exports to China**

California's 10th District goods and services exports to China supported 790 American jobs in 2022.

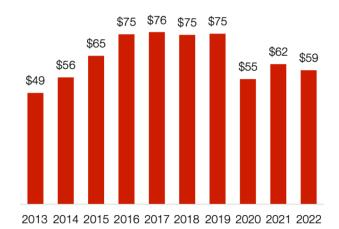
Goods (\$ million)



Change (2022-2023): -20% -

Services

(\$ million)



Change (2021-2022): -4%



Top Goods Export Markets, 2023

1. Mexico	\$121 million
2. China	\$81 million
3. Canada	\$65 million
4. Japan	\$47 million
5. Korea	\$43 million

Top Goods Exports to China, 2023

1. Petroleum & coal products	\$18 million
2. Comm. & serv. industry machinery	\$15 million
3. Motor vehicles	\$11 million
4. Basic chemicals	\$8.9 million
5. Nonferrous metal products	\$5.4 million

11% of CA-10 global goods exports went to China in 2023

Top Services Export Markets, 2022

. op oo:oo =//p	<u> </u>
1. U.K. Caribbean	\$201 million
2. Ireland	\$197 million
3. United Kingdom	\$150 million
4. Canada	\$115 million
10. China	\$59 million

Top Services Exports to China, 2022

1. Education	\$8.5 million
2. Business mgmt. & consulting	\$7.5 million
3. Credit-related services	\$5.6 million
4. Software distribution royalties	\$4.5 million
5. Royalties from industrial processes	\$4.1 million

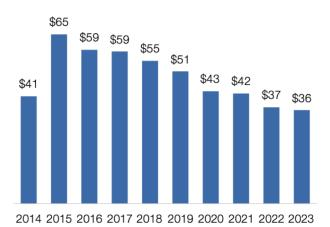
3% of CA-10 global services exports went to China in 2022



California's 11th District **Exports to China**

California's 11th District goods and services exports to China supported 3,290 American jobs in 2022.

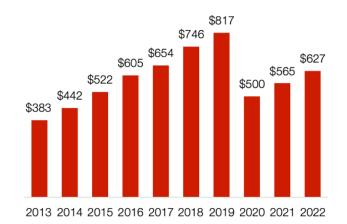




Change (2022-2023): -3%

Services

(\$ million)



Growth (2021-2022): +11% 1



Top Goods Export Markets, 2023

1. Mexico	\$122 million
2. Canada	\$101 million
3. China	\$36 million
4. Netherlands	\$28 million
5. Japan	\$25 million

Top Goods Exports to China, 2023

1. Communications equipment	\$14 million
2. Household appliances	\$6.2 million
3. Navigational & meas. instruments	\$3.5 million
4. Computer equipment	\$3.2 million
5. Misc. foods	\$1.8 million

6% of CA-11 global goods exports went to China in 2023

Top Services Export Markets, 2022

1. Ireland	\$2.0 billion
2. U.K. Caribbean	\$1.9 billion
3. United Kingdom	\$1.6 billion
4. Canada	\$1.5 billion
10. China	\$627 million

Top Services Exports to China, 2022

1. Computer software services	\$110 million
2. Software distribution royalties	\$107 million
3. Education	\$85 million
4. Air freight & port services	\$60 million
5. Misc. computer services	\$41 million

3% of CA-11 global services exports went to China in 2022



California's 12th District **Exports to China**

California's 12th District goods and services exports to China supported 5,960 American jobs in 2022.

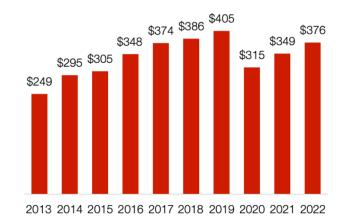
Goods (\$ billion)



Growth (2022-2023): +4%

Services

(\$ million)



Growth (2021-2022): +8%



Top Goods Export Markets, 2023

1. China	\$837 million
2. Mexico	\$547 million
3. Canada	\$503 million
4. Korea	\$398 million
5. Taiwan	\$281 million

Top Goods Exports to China, 2023

1. Motor vehicles	\$404 million
2. Industrial machinery	\$155 million
3. Navigational & meas. instruments	\$57 million
4. Medical equipment & supplies	\$36 million
5. Pharmaceuticals & medicines	\$31 million

18% of CA-12 global goods exports went to China in 2023

Top Services Export Markets, 2022

1. Ireland	\$680 million
2. Switzerland	\$483 million
3. China	\$376 million
4. Singapore	\$308 million
5. Canada	\$284 million

Top Services Exports to China, 2022

1. Education	\$177 million
2. Ocean freight & port services	\$65 million
3. Royalties from industrial processes	\$40 million
4. Software distribution royalties	\$26 million
5. Computer software services	\$13 million

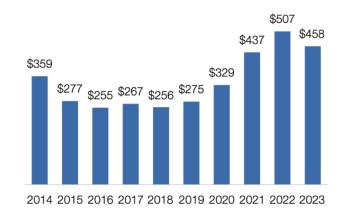
8% of CA-12 global services exports went to China in 2022



California's 13th District **Exports to China**

California's 13th District goods and services exports to China supported 3,060 American jobs in 2022.

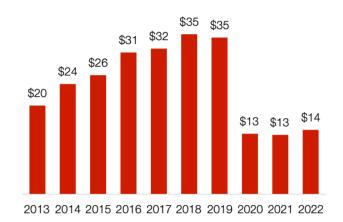
Goods (\$ million)



Change (2022-2023): -10% -

Services

(\$ million)



Growth (2021-2022): +9%



Top Goods Export Markets, 2023

1. Mexico	\$786 million
2. Canada	\$656 million
3. China	\$458 million
4. Japan	\$333 million
5. Korea	\$246 million

Top Goods Exports to China, 2023

	 - ,
1. Fruits & tree nuts	\$114 million
2. Meat products	\$76 million
3. Misc. crops	\$65 million
4. Dairy products	\$60 million
5. Misc. foods	\$20 million

10% of CA-13 global goods exports went to China in 2023

Top Services Export Markets, 2022

1. Canada	\$30 million
2. Mexico	\$29 million
3. United Kingdom	\$27 million
4. India	\$14 million
5. China	\$14 million

Top Services Exports to China, 2022

1. Education	\$4.4 million
2. Personal travel & tourism	\$1.6 million
3. Credit-related services	\$1.5 million
4. Misc. business, prof. & tech.	
services	\$1.3 million
5. Trademark royalties	\$1.0 million

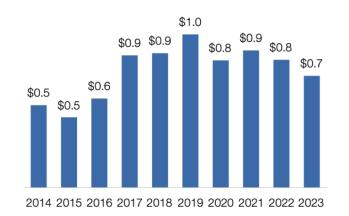
4% of CA-13 global services exports went to China in 2022



California's 14th District **Exports to China**

California's 14th District goods and services exports to China supported 4,040 American jobs in 2022.

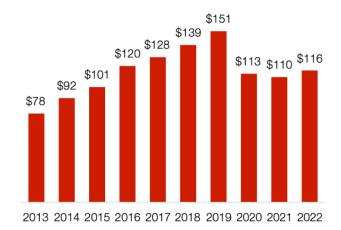
Goods (\$ billion)



Change (2022-2023): -12% -

Services

(\$ million)



Growth (2021-2022): +5%



Top Goods Export Markets, 2023

1. China	\$739 million
2. Mexico	\$516 million
3. Canada	\$420 million
4. Korea	\$418 million
5. Taiwan	\$322 million

Top Goods Exports to China, 2023

1. Motor vehicles	\$269 million
2. Industrial machinery	\$211 million
3. Navigational & meas. instruments	\$57 million
4. Semiconductors & components	\$39 million
5. Medical equipment & supplies	\$38 million

17% of CA-14 global goods exports went to China in 2023

Top Services Export Markets, 2022

. op 00. 1.000 <u>-</u> /1	po: 1 :::a: ::0:0;
1. Ireland	\$465 million
2. Switzerland	\$346 million
3. Singapore	\$191 million
4. Canada	\$172 million
9. China	\$116 million

Top Services Exports to China, 2022

1. Royalties from industrial processes	\$44 million
2. Software distribution royalties	\$17 million
3. Education	\$13 million
4. Computer software services	\$11 million
5. Misc. computer services	\$6.5 million

4% of CA-14 global services exports went to China in 2022



California's 15th District **Exports to China**

California's 15th District goods and services exports to China supported 2,060 American jobs in 2022.

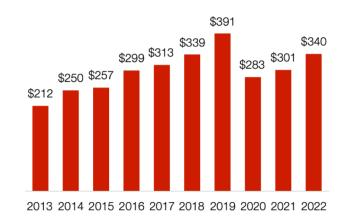
Goods (\$ million)



Change (2022-2023): -7%

Services

(\$ million)



Growth (2021-2022): +13% 1



Top Goods Export Markets, 2023

1. United Kingdom	\$420 million
2. China	\$277 million
3. Mexico	\$235 million
4. Germany	\$228 million
5. Switzerland	\$220 million

Top Goods Exports to China, 2023

1. Pharmaceuticals & medicines	\$203 million
2. Navigational & meas. instruments	\$25 million
3. Computer equipment	\$10 million
4. Medical equipment & supplies	\$7.1 million
5. Magnetic & optical media	\$4.4 million

9% of CA-15 global goods exports went to China in 2023

Top Services Export Markets, 2022

1. Ireland	\$1.9 billion
2. Switzerland	\$871 million
3. U.K. Caribbean	\$732 million
4. United Kingdom	\$722 million
10. China	\$340 million

Top Services Exports to China, 2022

1. Software distribution royalties	\$109 million
2. Royalties from industrial processes	\$75 million
3. Database & other info services	\$45 million
4. Computer software services	\$27 million
5. Education	\$15 million

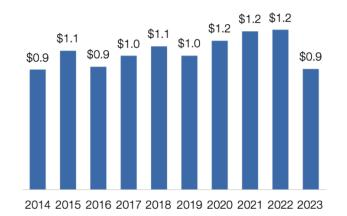
3% of CA-15 global services exports went to China in 2022



California's 16th District **Exports to China**

California's 16th District goods and services exports to China supported 7,770 American jobs in 2022.

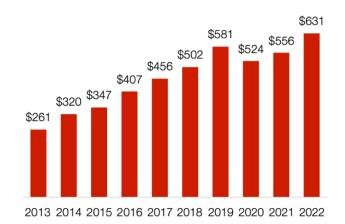
Goods (\$ billion)



Change (2022-2023): -24% -

Services

(\$ million)



Growth (2021-2022): +13% 1



Top Goods Export Markets, 2023

	,
1. Mexico	\$1.2 billion
2. Canada	\$1.0 billion
3. China	\$933 million
4. Taiwan	\$799 million
5. Korea	\$581 million

Top Goods Exports to China, 2023

1. Industrial machinery	\$219 million
2. Semiconductors & components	\$182 million
3. Navigational & meas. instruments	\$179 million
4. Computer equipment	\$138 million
5. Communications equipment	\$52 million

10% of CA-16 global goods exports went to China in 2023

Top Services Export Markets, 2022

	<u> </u>
1. Ireland	\$2.7 billion
2. Switzerland	\$1.3 billion
3. Singapore	\$949 million
4. United Kingdom	\$886 million
8. China	\$631 million

Top Services Exports to China, 2022

 Software distribution royalties 	\$189 million
2. Royalties from industrial processes	\$147 million
3. Education	\$94 million
4. Computer software services	\$77 million
5. Database & other info services	\$52 million

4% of CA-16 global services exports went to China in 2022



California's 17th District **Exports to China**

California's 17th District goods and services exports to China supported 9,880 American jobs in 2022.

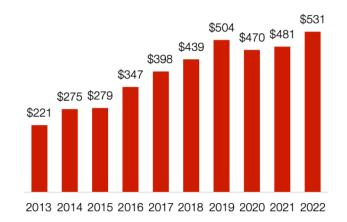
Goods (\$ billion)



Change (2022-2023): -12% ◆

Services

(\$ million)



Growth (2021-2022): +10% 1



Top Goods Export Markets, 2023

1. Mexico	\$2.4 billion
2. Canada	\$2.1 billion
3. China	\$1.8 billion
4. Taiwan	\$1.6 billion
5. Hong Kong	\$1.5 billion

Top Goods Exports to China, 2023

1. Semiconductors & components	\$551 million
2. Computer equipment	\$311 million
3. Navigational & meas. instruments	\$280 million
4. Industrial machinery	\$230 million
5. Motor vehicles	\$135 million

10% of CA-17 global goods exports went to China in 2023

Top Services Export Markets, 2022

1. Ireland	\$2.2 billion
2. Switzerland	\$1.4 billion
3. Singapore	\$786 million
4. United Kingdom	\$577 million
7. China	\$531 million

Top Services Exports to China, 2022

1. Royalties from industrial processes	\$243 million
2. Software distribution royalties	\$116 million
3. Computer software services	\$54 million
4. Education	\$47 million
5. Database & other info services	\$27 million

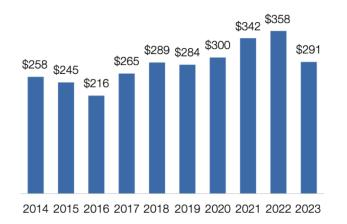
5% of CA-17 global services exports went to China in 2022



California's 18th District **Exports to China**

California's 18th District goods and services exports to China supported 2,170 American jobs in 2022.

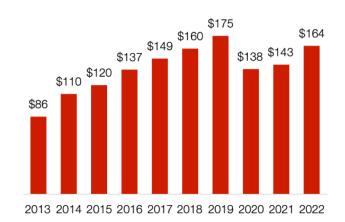
Goods (\$ million)



Change (2022-2023): -19% -

Services

(\$ million)



Growth (2021-2022): +15% 1



Top Goods Export Markets, 2023

1. Mexico	\$459 million
2. Canada	\$381 million
3. China	\$291 million
4. Taiwan	\$204 million
5. Korea	\$173 million

Top Goods Exports to China, 2023

1. Semiconductors & components	\$50 million
2. Industrial machinery	\$46 million
3. Navigational & meas. instruments	\$35 million
4. Computer equipment	\$31 million
5. Fruits & tree nuts	\$17 million

10% of CA-18 global goods exports went to China in 2023

Top Services Export Markets, 2022

1. Ireland	\$494 million
2. Switzerland	\$270 million
3. United Kingdom	\$208 million
4. Canada	\$180 million
5. China	\$164 million

Top Services Exports to China, 2022

1. Education	\$49 million
2. Royalties from industrial processes	\$37 million
3. Software distribution royalties	\$27 million
4. Database & other info services	\$16 million
5. Computer software services	\$11 million

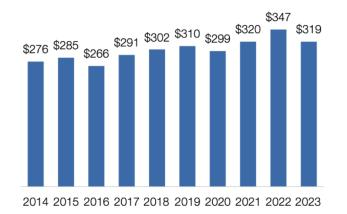
6% of CA-18 global services exports went to China in 2022



California's 19th District **Exports to China**

California's 19th District goods and services exports to China supported 2,210 American jobs in 2022.

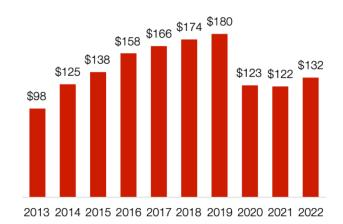
Goods (\$ million)



Change (2022-2023): -8%

Services

(\$ million)



Growth (2021-2022): +8% 1



Top Goods Export Markets, 2023

	,
1. Mexico	\$503 million
2. Canada	\$440 million
3. China	\$319 million
4. Taiwan	\$212 million
5. Korea	\$182 million

Top Goods Exports to China, 2023

1. Semiconductors & components	\$42 million
2. Motor vehicles	\$42 million
3. Industrial machinery	\$38 million
4. Computer equipment	\$32 million
5. Navigational & meas, instruments	\$29 million

10% of CA-19 global goods exports went to China in 2023

Top Services Export Markets, 2022

1. Ireland	\$372 million
2. Switzerland	\$238 million
3. United Kingdom	\$189 million
4. Canada	\$167 million
6. China	\$132 million

Top Services Exports to China, 2022

1. Education	\$43 million
2. Royalties from industrial processes	\$32 million
3. Database & other info services	\$12 million
4. Computer software services	\$9.3 million
5. Software distribution royalties	\$7.5 million

5% of CA-19 global services exports went to China in 2022



California's 20th District **Exports to China**

California's 20th District goods and services exports to China supported 1,790 American jobs in 2022.

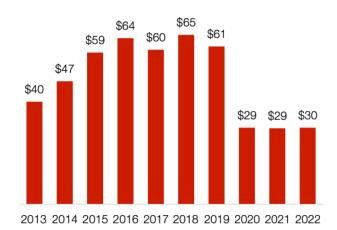
Goods (\$ million)



Change (2022-2023): -18% -

Services

(\$ million)



Growth (2021-2022): +1% 1



Top Goods Export Markets, 2023

1. Mexico	\$892 million
2. Canada	\$320 million
3. China	\$257 million
4. Japan	\$168 million
5. Korea	\$116 million

Top Goods Exports to China, 2023

1. Fruits & tree nuts		\$51 million
2. Dairy products		\$35 million
3. Basic chemicals		\$28 million
4. Misc. crops		\$27 million
5. Petroleum & coal	products	\$20 million

9% of CA-20 global goods exports went to China in 2023

Top Services Export Markets, 2022

1. Canada	\$56 million
2. United Kingdom	\$55 million
3. Mexico	\$49 million
4. Ireland	\$35 million
5. China	\$30 million

Top Services Exports to China, 2022

1. Education		\$8.6 million
2. Operational leasing		\$3.8 million
3. Misc. business, prof. &	tech.	
services		\$2.3 million
4. Trademark royalties		\$2.2 million
5. Arch., eng. & other tec	h. services	\$1.8 million

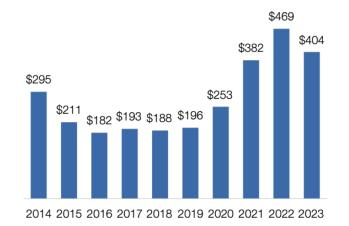
5% of CA-20 global services exports went to China in 2022



California's 21st District **Exports to China**

California's 21st District goods and services exports to China supported 2,700 American jobs in 2022.

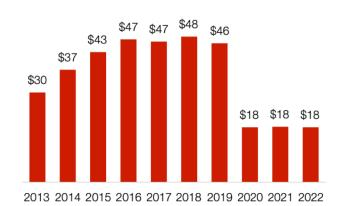
Goods (\$ million)



Change (2022-2023): -14% -

Services

(\$ million)



Change (2021-2022): -1%



Top Goods Export Markets, 2023

1. Mexico	\$861 million
2. Canada	\$492 million
3. China	\$404 million
4. Japan	\$270 million
5. Korea	\$225 million

Top Goods Exports to China, 2023

1. Meat products	\$143 million
2. Fruits & tree nuts	\$82 million
3. Misc. general purpose machinery	\$30 million
4. Motor vehicles	\$26 million
5. Misc. crops	\$15 million

11% of CA-21 global goods exports went to China in 2023

Top Services Export Markets, 2022

1. Canada	\$50 million
2. United Kingdom	\$48 million
3. Mexico	\$41 million
4. Ireland	\$22 million
8 China	\$18 million

Top Services Exports to China, 2022

1. Personal travel & tourism	\$2.1 million
2. Trademark royalties	\$1.8 million
3. Misc. business, prof. & tech.	
services	\$1.8 million
4. Education	\$1.8 million
5. Operational leasing	\$1.5 million

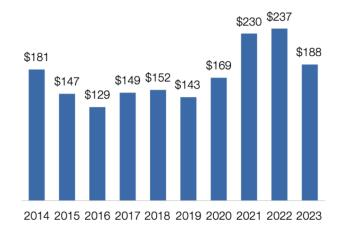
4% of CA-21 global services exports went to China in 2022



California's 22nd District **Exports to China**

California's 22nd District goods and services exports to China supported 1,350 American jobs in 2022.

Goods (\$ million)



Change (2022-2023): -21% -

Top Goods Export Markets, 2023

1. Mexico	\$370 million
2. Canada	\$242 million
3. China	\$188 million
4. Japan	\$123 million
5. Korea	\$89 million

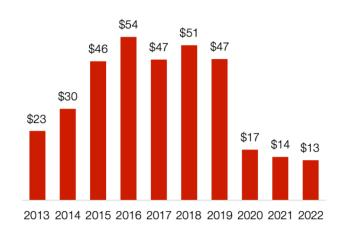
Top Goods Exports to China, 2023

\$39 million
\$27 million
\$24 million
\$22 million
\$14 million

10% of CA-22 global goods exports went to China in 2023

Services

(\$ million)



Change (2021-2022): -8%



Top Services Export Markets, 2022

1. United Kingdom	\$44 million
2. Mexico	\$44 million
3. Canada	\$41 million
4. Germany	\$21 million
13. China	\$13 million

Top Services Exports to China, 2022

1. Operational leasing	\$1.5 million
2. Personal travel & tourism	\$1.5 million
3. Trademark royalties	\$1.4 million
4. Equip. installation & maintenance	\$1.3 million
5. Misc. business, prof. & tech.	
services	\$1.1 million

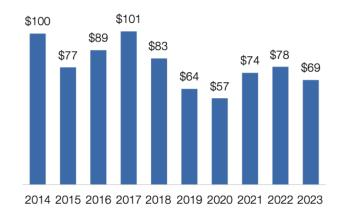
3% of CA-22 global services exports went to China in 2022



California's 23rd District **Exports to China**

California's 23rd District goods and services exports to China supported 380 American jobs in 2022.

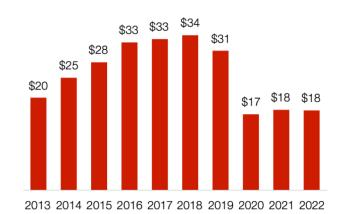
Goods (\$ million)



Change (2022-2023): -11% -

Services

(\$ million)



Change (2021-2022): -1%



Top Goods Export Markets, 2023

1. Mexico	\$262 million
2. Canada	\$86 million
3. China	\$69 million
4. Japan	\$45 million
5. Korea	\$43 million

Top Goods Exports to China, 2023

1. Basic chemicals		\$14 million
2. Scrap products		\$8.1 million
3. Motor vehicles		\$6.5 million
4. Electrical equipme	ent & components	\$3.8 million
5. Misc. fabricated n	netal products	\$3.1 million

8% of CA-23 global goods exports went to China in 2023

Top Services Export Markets, 2022

1. Ireland	\$31 million
2. Canada	\$28 million
3. United Kingdom	\$27 million
4. Switzerland	\$24 million
6. China	\$18 million

Top Services Exports to China, 2022

1. Education	\$5.9 million
2. Misc. business, prof. & tech.	
services	\$2.1 million
3. Operational leasing	\$1.9 million
4. Business mgmt. & consulting	\$1.3 million
5. Royalties from industrial processes	\$1.3 million

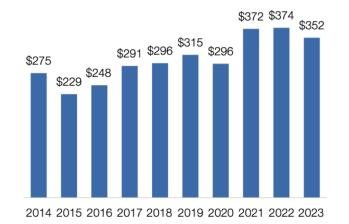
5% of CA-23 global services exports went to China in 2022



California's 24th District **Exports to China**

California's 24th District goods and services exports to China supported 2,960 American jobs in 2022.

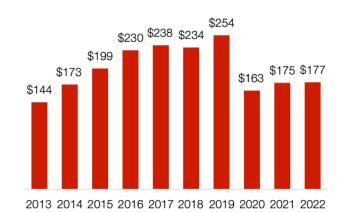
Goods (\$ million)



Change (2022-2023): -6%

Services

(\$ million)



Growth (2021-2022): +1% 1



Top Goods Export Markets, 2023

1. Mexico	\$738 million
2. Canada	\$480 million
3. China	\$352 million
4. Japan	\$207 million
5. Korea	\$199 million

Top Goods Exports to China, 2023

1. Navigational & meas. instruments	\$48 million
2. Fruits & tree nuts	\$41 million
3. Basic chemicals	\$32 million
4. Motor vehicles	\$32 million
5. Comm. & serv. industry machinery	\$27 million

10% of CA-24 global goods exports went to China in 2023

Top Services Export Markets, 2022

1. Ireland	\$277 million
2. China	\$177 million
3. Canada	\$164 million
4. Switzerland	\$164 million
5. United Kingdom	\$150 million

Top Services Exports to China, 2022

1. Education	\$92 million
2. Royalties from industrial processes	\$20 million
3. Software distribution royalties	\$19 million
4. Misc. business, prof. & tech.	
services	\$5.4 million
5. Misc. personal & recreational	\$5.4 million

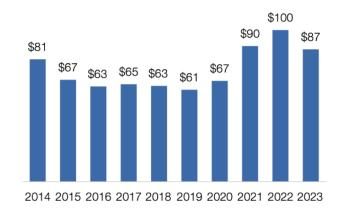
7% of CA-24 global services exports went to China in 2022



California's 25th District **Exports to China**

California's 25th District goods and services exports to China supported 640 American jobs in 2022.

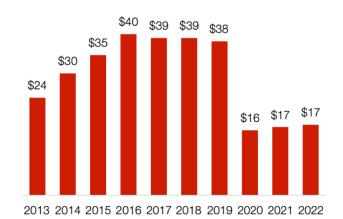
Goods (\$ million)



Change (2022-2023): -13% -

Services

(\$ million)



Growth (2021-2022): +4%



Top Goods Export Markets, 2023

1. Mexico	\$275 million
2. Canada	\$120 million
3. China	\$87 million
4. Japan	\$63 million
5. Korea	\$51 million

Top Goods Exports to China, 2023

1. Misc. crops	\$18 million
2. Comm. & serv. industry machinery	\$11 million
3. Fruits & tree nuts	\$5.6 million
4. Medical equipment & supplies	\$4.7 million
5. Misc. manufactured commodities	\$3.8 million

8% of CA-25 global goods exports went to China in 2023

Top Services Export Markets, 2022

1. Canada	\$42 million
2. Mexico	\$39 million
3. United Kingdom	\$35 million
4. Ireland	\$23 million
6. China	\$17 million

Top Services Exports to China, 2022

1. Misc. freight & port services	\$2.4 million
2. Misc. personal & recreational	\$2.3 million
3. Operational leasing	\$2.2 million
4. Misc. business, prof. & tech.	
services	\$2.1 million
5 Personal travel & tourism	\$2.0 million

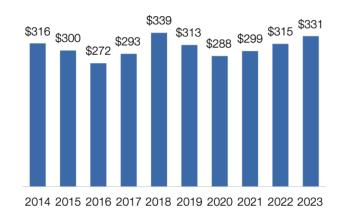
4% of CA-25 global services exports went to China in 2022



California's 26th District **Exports to China**

California's 26th District goods and services exports to China supported 1,710 American jobs in 2022.

Goods (\$ million)



Growth (2022-2023): +5%

Top Goods Export Markets, 2023

1. Mexico	\$749 million
2. Canada	\$392 million
3. China	\$331 million
4. Japan	\$181 million
5. Korea	\$179 million

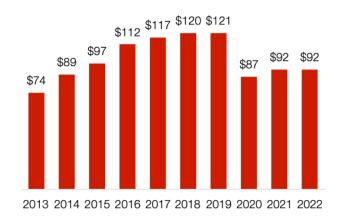
Top Goods Exports to China, 2023

<u> </u>	,
1. Semiconductors & components	\$40 million
2. Fruits & tree nuts	\$39 million
3. Motor vehicles	\$31 million
4. Comm. & serv. industry machinery	\$30 million
5. Pharmaceuticals & medicines	\$18 million

9% of CA-26 global goods exports went to China in 2023

Services

(\$ million)



Growth (2021-2022): +0%

Top Services Export Markets, 2022

1. Ireland	\$246 million
2. Switzerland	\$210 million
3. United Kingdom	\$178 million
4. Canada	\$140 million
7. China	\$92 million

Top Services Exports to China, 2022

1. Royalties from industrial processes	\$35 million
2. Credit-related services	\$11 million
3. Education	\$7.4 million
4. Business mgmt. & consulting	\$4.7 million
5. Misc. business, prof. & tech.	
services	\$4.1 million

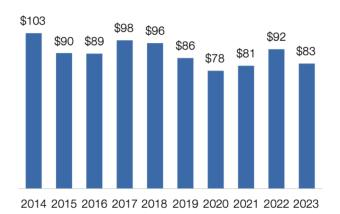
4% of CA-26 global services exports went to China in 2022



California's 27th District **Exports to China**

California's 27th District goods and services exports to China supported 690 American jobs in 2022.

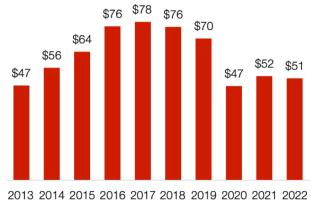
Goods (\$ million)



Change (2022-2023): -10% -



Services



Change (2021-2022): -2%



Top Goods Export Markets, 2023

1. Mexico	\$209 million
2. Canada	\$88 million
3. Japan	\$86 million
4. China	\$83 million
5. Taiwan	\$64 million

Top Goods Exports to China, 2023

1. Aerospace products & parts	\$15 million
2. Navigational & meas. instruments	\$8.2 million
3. Scrap products	\$7.8 million
4. Petroleum & coal products	\$7.6 million
5. Basic chemicals	\$6.3 million

7% of CA-27 global goods exports went to China in 2023

Top Services Export Markets, 2022

	,
1. United Kingdom	\$173 million
2. Canada	\$133 million
3. Ireland	\$106 million
4. U.K. Caribbean	\$85 million
8. China	\$51 million

Top Services Exports to China, 2022

1. Education	\$13 million
2. Audio/visual services	\$8.8 million
3. Royalties from industrial processes	\$4.1 million
4. Business mgmt. & consulting	\$3.5 million
5. Operational leasing	\$3.4 million

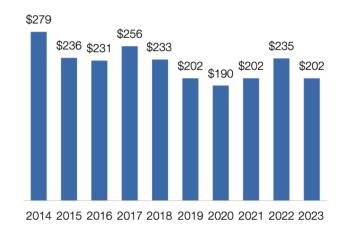
4% of CA-27 global services exports went to China in 2022



California's 28th District **Exports to China**

California's 28th District goods and services exports to China supported 1,650 American jobs in 2022.

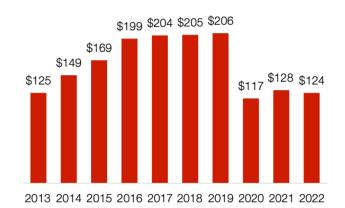
Goods (\$ million)



Change (2022-2023): -14% -

Services

(\$ million)



Change (2021-2022): -3%



Top Goods Export Markets, 2023

1. Mexico	\$500 million
2. Canada	\$202 million
3. China	\$202 million
4. Japan	\$136 million
5. Korea	\$115 million

Top Goods Exports to China, 2023

1. Basic chemicals	\$27 million
2. Scrap products	\$26 million
3. Petroleum & coal products	\$23 million
4. Navigational & meas. instrume	ents \$22 million
5. Misc. foods	\$10 million

9% of CA-28 global goods exports went to China in 2023

Top Services Export Markets, 2022

1. U.K. Caribbean	\$439 million
2. United Kingdom	\$432 million
3. Canada	\$343 million
4. Ireland	\$341 million
9. China	\$124 million

Top Services Exports to China, 2022

1. Education	\$28 million
2. Audio/visual services	\$14 million
3. Business mgmt. & consulting	\$10 million
4. Royalties from industrial processes	\$9.6 million
5. Misc. business, prof. & tech.	
services	\$6.5 million

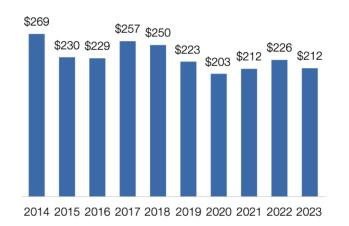
3% of CA-28 global services exports went to China in 2022



California's 29th District **Exports to China**

California's 29th District goods and services exports to China supported 1,410 American jobs in 2022.

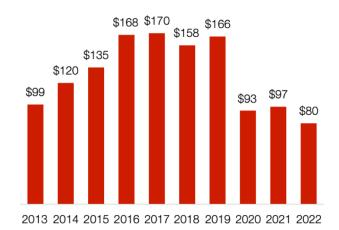
Goods (\$ million)



Change (2022-2023): -6%

Services

(\$ million)



Change (2021-2022): -17% -



Top Goods Export Markets, 2023

1. Mexico	\$639 million
2. Canada	\$280 million
3. Japan	\$223 million
4. China	\$212 million
5. Taiwan	\$173 million

Top Goods Exports to China, 2023

1. Aerospace products & parts	\$39 million
2. Navigational & meas. instruments	\$20 million
3. Scrap products	\$18 million
4. Petroleum & coal products	\$10 million
5. Basic chemicals	\$8.6 million

7% of CA-29 global goods exports went to China in 2023

Top Services Export Markets, 2022

1. United Kingdom	\$417 million
2. Canada	\$279 million
3. Ireland	\$175 million
4. Mexico	\$136 million
13. China	\$80 million

Top Services Exports to China, 2022

1. Audio/visual services	\$27 million
2. Royalties from industrial processes	\$15 million
3. Operational leasing	\$4.9 million
4. Business mgmt. & consulting	\$4.0 million
5. Personal travel & tourism	\$3.4 million

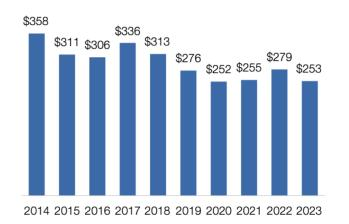
3% of CA-29 global services exports went to China in 2022



California's 30th District **Exports to China**

California's 30th District goods and services exports to China supported 2,810 American jobs in 2022.

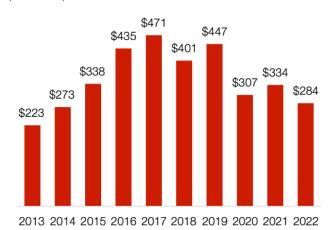
Goods (\$ million)



Change (2022-2023): -9%

Services

(\$ million)



Change (2021-2022): -15% -



Top Goods Export Markets, 2023

	,
1. Mexico	\$721 million
2. Canada	\$307 million
3. China	\$253 million
4. Japan	\$178 million
5 Korea	\$164 million

Top Goods Exports to China, 2023

1. Scrap products		\$35 million
2. Petroleum & coal p	products	\$20 million
3. Navigational & mea	as. instruments	\$20 million
4. Aerospace produc	ts & parts	\$15 million
5. Basic chemicals		\$13 million

8% of CA-30 global goods exports went to China in 2023

Top Services Export Markets, 2022

1. United Kingdom	\$1.3 billion
2. Canada	\$880 million
3. Ireland	\$430 million
4. Germany	\$373 million
9. China	\$284 million

Top Services Exports to China, 2022

1. Audio/visual services	\$104 million
2. Education	\$65 million
3. Royalties from industrial processes	\$18 million
4. Business mgmt. & consulting	\$11 million
5. Software distribution royalties	\$9.2 million

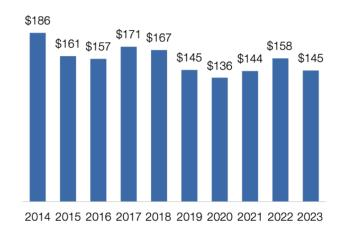
4% of CA-30 global services exports went to China in 2022



California's 31st District **Exports to China**

California's 31st District goods and services exports to China supported 970 American jobs in 2022.

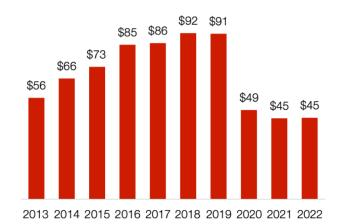
Goods (\$ million)



Change (2022-2023): -9%

Services

(\$ million)



Growth (2021-2022): +1% 1



Top Goods Export Markets, 2023

1. Mexico	\$467 million
2. Canada	\$177 million
3. China	\$145 million
4. Japan	\$133 million
5. Taiwan	\$104 million

Top Goods Exports to China, 2023

1. Aerospace products & parts	\$20 million
2. Scrap products	\$14 million
3. Navigational & meas. instruments	\$12 million
4. Misc. foods	\$8.1 million
5. Misc. fabricated metal products	\$7.9 million

7% of CA-31 global goods exports went to China in 2023

Top Services Export Markets, 2022

1. U.K. Caribbean	\$125 million
2. United Kingdom	\$121 million
3. Ireland	\$120 million
4. Canada	\$110 million
9. China	\$45 million

Top Services Exports to China, 2022

1. Education	\$10 million
2. Royalties from industrial processes	\$7.4 million
3. Business mgmt. & consulting	\$3.3 million
4. Operational leasing	\$2.9 million
5. Misc. business, prof. & tech.	
services	\$2.6 million

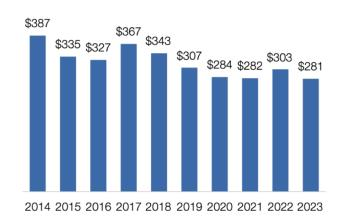
3% of CA-31 global services exports went to China in 2022



California's 32nd District **Exports to China**

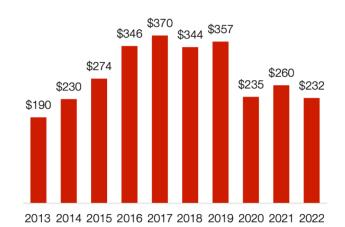
California's 32nd District goods and services exports to China supported 2,610 American jobs in 2022.

Goods (\$ million)



Change (2022-2023): -7%

Services (\$ million)



Change (2021-2022): -11% -



Top Goods Export Markets, 2023

1. Mexico	\$663 million
2. Canada	\$289 million
3. China	\$281 million
4. Japan	\$230 million
5. Taiwan	\$185 million

Top Goods Exports to China, 2023

1. Navigational & meas. instruments	\$46 million
2. Scrap products	\$32 million
3. Aerospace products & parts	\$27 million
4. Petroleum & coal products	\$23 million
5. Comm. & serv. industry machinery	\$14 million

8% of CA-32 global goods exports went to China in 2023

Top Services Export Markets, 2022

1. United Kingdom	\$1.1 billion
2. Canada	\$721 million
3. Ireland	\$482 million
4. U.K. Caribbean	\$423 million
9. China	\$232 million

Top Services Exports to China, 2022

1. Audio/visual services	\$71 million
2. Education	\$43 million
3. Royalties from industrial processes	\$19 million
4. Business mgmt. & consulting	\$13 million
5. Software distribution royalties	\$9.8 million

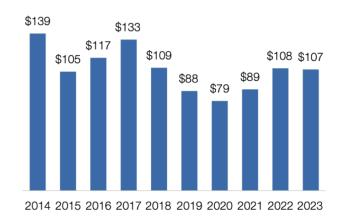
3% of CA-32 global services exports went to China in 2022



California's 33rd District **Exports to China**

California's 33rd District goods and services exports to China supported 520 American jobs in 2022.

Goods (\$ million)



Change (2022-2023): -1% ◆

Top Goods Export Markets, 2023

1. Mexico	\$335 million
2. Canada	\$144 million
3. China	\$107 million
4. Japan	\$86 million
5. Korea	\$62 million

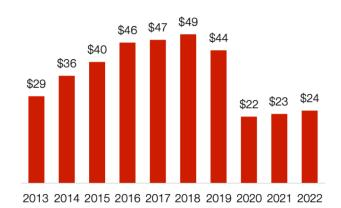
Top Goods Exports to China, 2023

1. Basic chemicals	\$32 million
2. Motor vehicles	\$9.5 million
3. Misc. general purpose machinery	\$7.9 million
4. Scrap products	\$7.3 million
5. Electrical equipment & components	\$4.5 million

9% of CA-33 global goods exports went to China in 2023

Services

(\$ million)



Growth (2021-2022): +5%



Top Services Export Markets, 2022

1. Ireland	\$48 million
2. United Kingdom	\$40 million
3. Canada	\$39 million
4. Switzerland	\$37 million
6. China	\$24 million

Top Services Exports to China, 2022

1. Education		\$7.8 million
2. Misc. business, prof. &	tech.	
services		\$3.1 million
3. Royalties from industria	d processes	\$2.5 million
4. Business mgmt. & cons	sulting	\$2.0 million
5. Trademark royalties		\$1.8 million

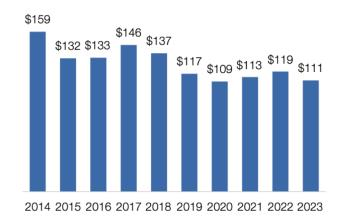
5% of CA-33 global services exports went to China in 2022



California's 34th District **Exports to China**

California's 34th District goods and services exports to China supported 920 American jobs in 2022.

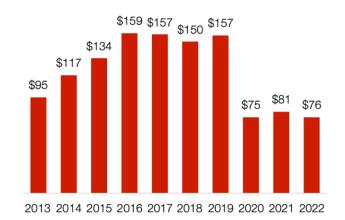
Goods (\$ million)



Change (2022-2023): -7%

Services

(\$ million)



Change (2021-2022): -7%



Top Goods Export Markets, 2023

1. Mexico	\$459 million
2. Canada	\$161 million
3. China	\$111 million
4. Korea	\$73 million
5. Japan	\$70 million

Top Goods Exports to China, 2023

1. Scrap products		\$17 million
2. Misc. foods		\$12 million
Apparel		\$7.1 million
4. Misc. fabricated r	netal products	\$6.9 million
5. Meat products		\$5.8 million

7% of CA-34 global goods exports went to China in 2023

Top Services Export Markets, 2022

1. United Kingdom	\$289 million
2. Canada	\$233 million
3. U.K. Caribbean	\$201 million
4. Ireland	\$157 million
8. China	\$76 million

Top Services Exports to China, 2022

1. Education	\$18 million
2. Audio/visual services	\$11 million
3. Royalties from industrial processes	\$6.3 million
4. Personal travel & tourism	\$5.0 million
5. Legal services	\$4.2 million

3% of CA-34 global services exports went to China in 2022

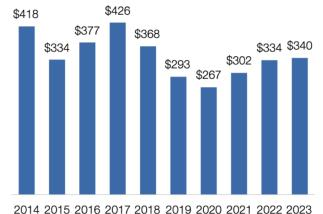


California's 35th District **Exports to China**

California's 35th District goods and services exports to China supported 1,460 American jobs in 2022.

Goods

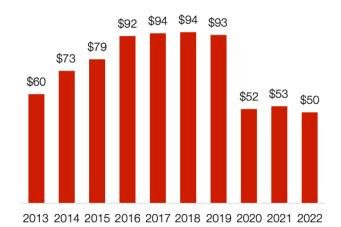




Growth (2022-2023): +2%

Services

(\$ million)



Change (2021-2022): -6%



Top Goods Export Markets, 2023

1. Mexico	\$1.4 billion
2. Canada	\$476 million
3. China	\$340 million
4. Japan	\$231 million
5. Korea	\$203 million

Top Goods Exports to China, 2023

1. Basic chemicals		\$60 million
2. Motor vehicles		\$27 million
3. Scrap products		\$25 million
4. Plastics products		\$20 million
5. Electrical equipme	ent & components	\$18 million

8% of CA-35 global goods exports went to China in 2023

Top Services Export Markets, 2022

1. Ireland	\$132 million
2. Switzerland	\$106 million
3. United Kingdom	\$91 million
4. Canada	\$86 million
8. China	\$50 million

Top Services Exports to China, 2022

1. Royalties from industrial processes	\$13 million
2. Education	\$9.0 million
3. Business mgmt. & consulting	\$4.5 million
4. Misc. business, prof. & tech.	
services	\$4.5 million
5. Operational leasing	\$3.1 million

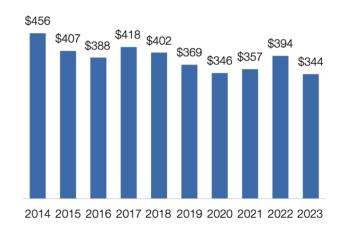
4% of CA-35 global services exports went to China in 2022



California's 36th District **Exports to China**

California's 36th District goods and services exports to China supported 4,800 American jobs in 2022.

Goods (\$ million)



Change (2022-2023): -13% ◆

Top Goods Export Markets, 2023

	,
1. Mexico	\$764 million
2. China	\$344 million
3. Canada	\$338 million
4. Japan	\$278 million
5. Korea	\$215 million

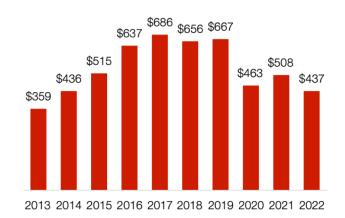
Top Goods Exports to China, 2023

1. Navigational & meas. instrum	nents \$53 million
2. Scrap products	\$41 million
3. Petroleum & coal products	\$41 million
4. Aerospace products & parts	\$32 million
5. Pharmaceuticals & medicine	s \$23 million

8% of CA-36 global goods exports went to China in 2023

Services

(\$ million)



Change (2021-2022): -14% -



Top Services Export Markets, 2022

1. United Kingdom	\$1.5 billion
2. Canada	\$1.1 billion
3. Ireland	\$746 million
4. U.K. Caribbean	\$618 million
6. China	\$437 million

Top Services Exports to China, 2022

1. Education	\$177 million
2. Audio/visual services	\$96 million
3. Royalties from industrial processes	\$21 million
4. Business mgmt. & consulting	\$21 million
5. Software distribution royalties	\$18 million

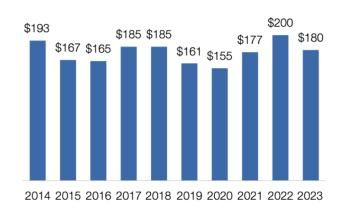
4% of CA-36 global services exports went to China in 2022



California's 37th District **Exports to China**

California's 37th District goods and services exports to China supported 4,500 American jobs in 2022.

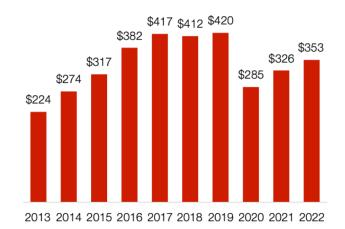
Goods (\$ million)



Change (2022-2023): -10% -

Services

(\$ million)



Growth (2021-2022): +8% 1



Top Goods Export Markets, 2023

1. Mexico	\$846 million
2. Canada	\$257 million
3. China	\$180 million
4. Japan	\$128 million
5. Korea	\$104 million

Top Goods Exports to China, 2023

1. Petroleum & coal products	\$28 million
2. Apparel	\$24 million
3. Scrap products	\$18 million
4. Misc. foods	\$14 million
5. Aerospace products & parts	\$8.2 million

7% of CA-37 global goods exports went to China in 2023

Top Services Export Markets, 2022

1. United Kingdom	\$482 million
2. Canada	\$374 million
3. China	\$353 million
4. India	\$247 million
5. U.K. Caribbean	\$232 million

Top Services Exports to China, 2022

1. Education	\$265 million
2. Audio/visual services	\$29 million
3. Royalties from industrial processes	\$8.3 million
4. Business mgmt. & consulting	\$5.9 million
5. Legal services	\$5.6 million

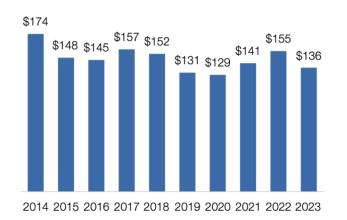
9% of CA-37 global services exports went to China in 2022



California's 38th District **Exports to China**

California's 38th District goods and services exports to China supported 940 American jobs in 2022.

Goods (\$ million)



Change (2022-2023): -12% -

Top Goods Export Markets, 2023		
-	I. Mexico	\$428 million
2	2. Canada	\$159 million
3	3. China	\$136 million
2	1. Japan	\$96 million
Ę	5. Korea	\$88 million

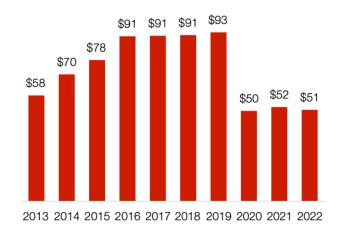
Top Goods Exports to China, 2023

<u> </u>	,
1. Scrap products	\$15 million
2. Navigational & meas. instruments	\$11 million
3. Petroleum & coal products	\$11 million
4. Meat products	\$7.6 million
5. Aerospace products & parts	\$7.1 million

8% of CA-38 global goods exports went to China in 2023

Services

(\$ million)



Change (2021-2022): -3%



Top Services Export Markets, 2022

1. U.K. Caribbean	\$179 million
2. United Kingdom	\$160 million
3. Ireland	\$160 million
4. Canada	\$139 million
10. China	\$51 million

Top Services Exports to China, 2022

1. Royalties from industrial processes	\$9.2 million
2. Education	\$6.0 million
3. Business mgmt. & consulting	\$4.5 million
4. Audio/visual services	\$3.5 million
5. Misc. business, prof. & tech.	
services	\$3.4 million

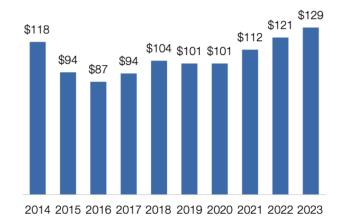
3% of CA-38 global services exports went to China in 2022



California's 39th District **Exports to China**

California's 39th District goods and services exports to China supported 1,120 American jobs in 2022.

Goods (\$ million)



Growth (2022-2023): +6%

Top Goods Export Markets, 2023

. op aloua =//po.	1
1. Mexico	\$782 million
2. Canada	\$230 million
3. China	\$129 million
4. Japan	\$120 million
5. Korea	\$90 million

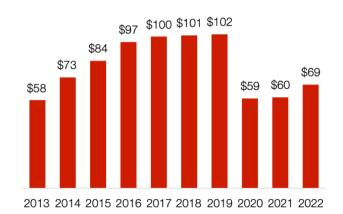
Top Goods Exports to China, 2023

1. Comm. & serv. industry machinery	\$26 million
2. Medical equipment & supplies	\$11 million
3. Fruits & tree nuts	\$9.3 million
4. Plastics products	\$8.0 million
5. Misc. manufactured commodities	\$7.3 million

6% of CA-39 global goods exports went to China in 2023

Services

(\$ million)



Growth (2021-2022): +14%



Top Services Export Markets, 2022

1. Canada	\$75 million
2. China	\$69 million
3. United Kingdom	\$54 million
4. Mexico	\$54 million
5. India	\$47 million

Top Services Exports to China, 2022

1. Education	\$46 million
2. Misc. business, prof. & tech.	
services	\$3.4 million
3. Operational leasing	\$2.8 million
4. Personal travel & tourism	\$2.7 million
5. Misc. personal & recreational	\$2.5 million

9% of CA-39 global services exports went to China in 2022



California's 40th District **Exports to China**

California's 40th District goods and services exports to China supported 2,740 American jobs in 2022.

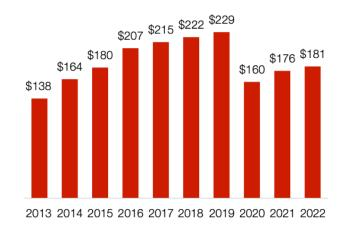
Goods (\$ million)



Growth (2022-2023): +9%

Services

(\$ million)



Growth (2021-2022): +3%



Top Goods Export Markets, 2023

	,
1. Mexico	\$1.1 billion
2. China	\$503 million
3. Canada	\$467 million
4. Japan	\$318 million
5. Netherlands	\$279 million

Top Goods Exports to China, 2023

1. Navigational & meas. instruments	\$98 million
2. Medical equipment & supplies	\$67 million
3. Semiconductors & components	\$63 million
4. Pharmaceuticals & medicines	\$42 million
5. Comm. & serv. industry machinery	\$37 million

9% of CA-40 global goods exports went to China in 2023

Top Services Export Markets, 2022

1. Ireland	\$650 million
2. Switzerland	\$452 million
3. U.K. Caribbean	\$396 million
4. United Kingdom	\$337 million
9. China	\$181 million

Top Services Exports to China, 2022

1. Royalties from industrial processes	\$60 million
2. Education	\$15 million
3. Business mgmt. & consulting	\$14 million
4. Software distribution royalties	\$14 million
5. Misc. personal & recreational	\$11 million

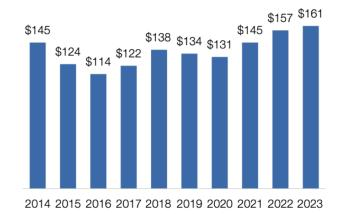
4% of CA-40 global services exports went to China in 2022



California's 41st District **Exports to China**

California's 41st District goods and services exports to China supported 890 American jobs in 2022.

Goods (\$ million)



Growth (2022-2023): +3%

Top Goods Export Markets	s, 2023
1. Mexico	\$1.0 billion
2. Canada	\$277 million
3. China	\$161 million
4. Japan	\$116 million
5. Korea	\$109 million

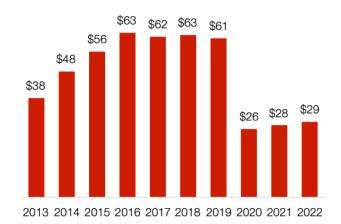
Top Goods Exports to China, 2023

1. Comm. & serv. industry machinery	\$24 million
2. Misc. general purpose machinery	\$13 million
3. Medical equipment & supplies	\$11 million
4. Misc. fabricated metal products	\$10 million
5 Misc manufactured commodities	\$10 million

6% of CA-41 global goods exports went to China in 2023

Services

(\$ million)



Growth (2021-2022): +5%



Top Services Export Markets, 2022

1. Canada	\$91 million
2. United Kingdom	\$63 million
3. Ireland	\$63 million
4. Mexico	\$60 million
8. China	\$29 million

Top Services Exports to China, 2022

1. Misc. personal & recreational	\$4.7 million
2. Misc. business, prof. & tech.	
services	\$4.3 million
3. Royalties from industrial processes	\$3.9 million
4. Personal travel & tourism	\$3.1 million
5. Operational leasing	\$2.8 million

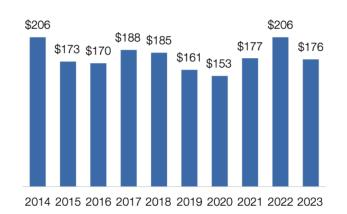
4% of CA-41 global services exports went to China in 2022



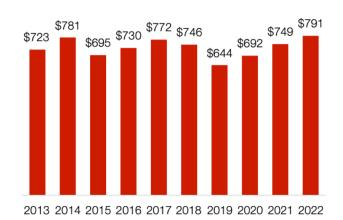
California's 42nd District **Exports to China**

California's 42nd District goods and services exports to China supported 5,020 American jobs in 2022.

Goods (\$ million)



Services (\$ million)



Growth (2021-2022): +6%



Top Goods Export Markets, 2023

1. Mexico	\$627 million
2. Canada	\$215 million
3. China	\$176 million
4. Japan	\$118 million
5. Korea	\$96 million

Top Goods Exports to China, 2023

1. Petroleum & coal prod	lucts	\$28 million
2. Scrap products		\$15 million
3. Basic chemicals		\$13 million
4. Misc. foods		\$12 million
5. Navigational & meas.	nstruments	\$11 million

8% of CA-42 global goods exports went to China in 2023

Top Services Export Markets, 2022

1. China	\$791 million
2. Japan	\$726 million
3. Taiwan	\$697 million
4. Hong Kong	\$268 million
5. United Kingdom	\$202 million

Top Services Exports to China, 2022

1. Ocean freight & port services	\$713 million
2. Education	\$25 million
3. Royalties from industrial processes	\$6.7 million
4. Audio/visual services	\$5.2 million
5. Business mgmt. & consulting	\$5.1 million

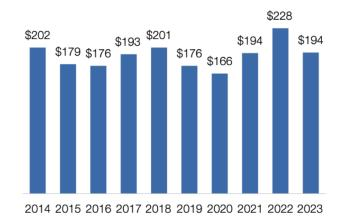
16% of CA-42 global services exports went to China in 2022



California's 43rd District **Exports to China**

California's 43rd District goods and services exports to China supported 2,690 American jobs in 2022.

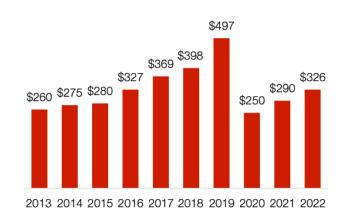
Goods (\$ million)



Change (2022-2023): -15% -

Services

(\$ million)



Growth (2021-2022): +13% 1



Top Goods Export Markets, 2023

1. Mexico	\$583 million
2. Canada	\$223 million
3. China	\$194 million
4. Japan	\$169 million
5. Korea	\$117 million

Top Goods Exports to China, 2023

1. Petroleum & coal products	\$38 million
2. Aerospace products & parts	\$21 million
3. Navigational & meas. instruments	\$13 million
4. Scrap products	\$10 million
5. Misc. foods	\$9.9 million

7% of CA-43 global goods exports went to China in 2023

Top Services Export Markets, 2022

1. Korea	\$541 million
2. Japan	\$461 million
3. United Kingdom	\$378 million
4. Germany	\$353 million
5. China	\$326 million

Top Services Exports to China, 2022

1. Air freight & port services	\$276 million
2. Royalties from industrial processes	\$10 million
3. Business mgmt. & consulting	\$4.9 million
4. Audio/visual services	\$4.5 million
5. Education	\$4.0 million

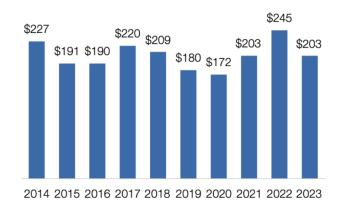
7% of CA-43 global services exports went to China in 2022



California's 44th District **Exports to China**

California's 44th District goods and services exports to China supported 1,360 American jobs in 2022.

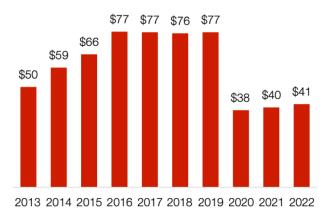
Goods (\$ million)



Change (2022-2023): -17% -

Services

(\$ million)



Growth (2021-2022): +4%



Top Goods Export Markets, 2023

1. Mexico	\$605 million
2. Canada	\$221 million
3. China	\$203 million
4. Japan	\$159 million
5. Korea	\$112 million

Top Goods Exports to China, 2023

1. Petroleum & coal products	\$36 million
2. Basic chemicals	\$21 million
3. Aerospace products & parts	\$20 million
4. Scrap products	\$13 million
5. Marine products	\$12 million

8% of CA-44 global goods exports went to China in 2023

Top Services Export Markets, 2022

1. United Kingdom	\$137 million
2. Ireland	\$132 million
3. Canada	\$119 million
4. U.K. Caribbean	\$100 million
10. China	\$41 million

Top Services Exports to China, 2022

1. Royalties from industrial processes	\$7.4 million
2. Education	\$4.3 million
3. Business mgmt. & consulting	\$4.1 million
4. Audio/visual services	\$3.9 million
5. Operational leasing	\$3.3 million

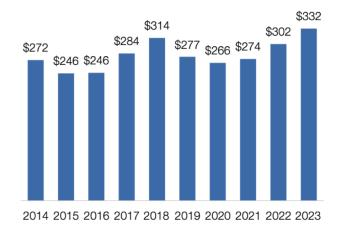
3% of CA-44 global services exports went to China in 2022



California's 45th District **Exports to China**

California's 45th District goods and services exports to China supported 1,990 American jobs in 2022.

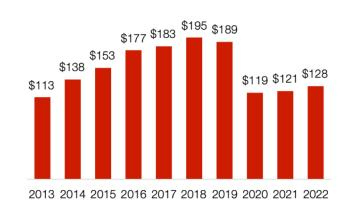
Goods (\$ million)



Growth (2022-2023): +10% 1

Services

(\$ million)



Growth (2021-2022): +6%



Top Goods Export Markets, 2023

.op aloua =xpo.	
1. Mexico	\$933 million
2. Canada	\$380 million
3. China	\$332 million
4. Japan	\$250 million
5. Korea	\$201 million

Top Goods Exports to China, 2023

1. Medical equipmen	t & supplies	\$60 million
2. Semiconductors &	components	\$26 million
3. Comm. & serv. ind	lustry machinery	\$26 million
4. Navigational & mea	as. instruments	\$26 million
5. Aerospace produc	ts & parts	\$22 million

8% of CA-45 global goods exports went to China in 2023

Top Services Export Markets, 2022

1. Ireland	\$370 million
2. U.K. Caribbean	\$335 million
3. Switzerland	\$276 million
4. United Kingdom	\$237 million
8. China	\$128 million

Top Services Exports to China, 2022

1. Royalties from industrial processes	\$39 million
2. Education	\$21 million
3. Credit-related services	\$8.0 million
4. Business mgmt. & consulting	\$7.6 million
5. Misc. personal & recreational	\$7.3 million

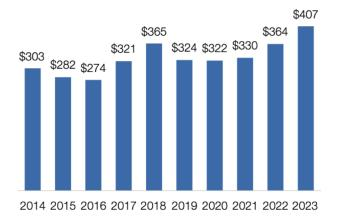
4% of CA-45 global services exports went to China in 2022



California's 46th District **Exports to China**

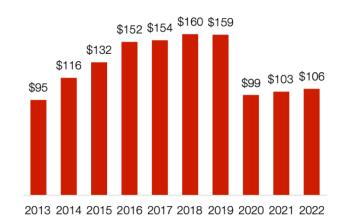
California's 46th District goods and services exports to China supported 2,010 American jobs in 2022.

Goods (\$ million)



Growth (2022-2023): +12% 1

Services (\$ million)



Growth (2021-2022): +3%



Top Goods Export Markets, 2023

. op 0.0000 _xtp0.1	
1. Mexico	\$1.1 billion
2. Canada	\$426 million
3. China	\$407 million
4. Japan	\$286 million
5. Korea	\$241 million

Top Goods Exports to China, 2023

1. Navigational & meas. instruments	\$64 million
2. Medical equipment & supplies	\$60 million
3. Semiconductors & components	\$52 million
4. Comm. & serv. industry machinery	\$31 million
5. Aerospace products & parts	\$21 million

8% of CA-46 global goods exports went to China in 2023

Top Services Export Markets, 2022

1. Ireland	\$306 million
2. Switzerland	\$242 million
3. U.K. Caribbean	\$225 million
4. United Kingdom	\$205 million
9. China	\$106 million

Top Services Exports to China, 2022

1. Royalties from industrial processes	\$40 million
2. Credit-related services	\$18 million
3. Misc. personal & recreational	\$5.7 million
4. Personal travel & tourism	\$4.7 million
5. Misc. business, prof. & tech.	
services	\$4.4 million

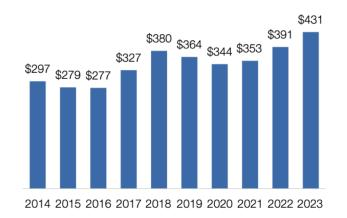
4% of CA-46 global services exports went to China in 2022



California's 47th District **Exports to China**

California's 47th District goods and services exports to China supported 3,990 American jobs in 2022.

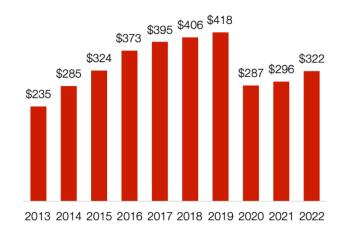
Goods (\$ million)



Growth (2022-2023): +10% 1

Services

(\$ million)



Growth (2021-2022): +9%



Top Goods Export Markets, 2023

	<u> </u>
1. Mexico	\$843 million
2. China	\$431 million
3. Canada	\$422 million
4. Japan	\$307 million
5. Netherlands	\$280 million

Top Goods Exports to China, 2023

1. Medical equipment & supplies	\$83 million
2. Navigational & meas. instruments	\$76 million
3. Pharmaceuticals & medicines	\$38 million
4. Comm. & serv. industry machinery	\$38 million
5. Semiconductors & components	\$34 million

9% of CA-47 global goods exports went to China in 2023

Top Services Export Markets, 2022

1. Ireland	\$652 million
2. U.K. Caribbean	\$532 million
3. Switzerland	\$418 million
4. Canada	\$412 million
6. China	\$322 million

Top Services Exports to China, 2022

1. Education	\$156 million
2. Royalties from industrial processes	\$47 million
3. Credit-related services	\$16 million
4. Misc. personal & recreational	\$16 million
5. Business mgmt. & consulting	\$15 million

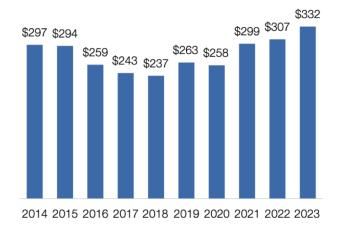
6% of CA-47 global services exports went to China in 2022



California's 48th District **Exports to China**

California's 48th District goods and services exports to China supported 1,720 American jobs in 2022.

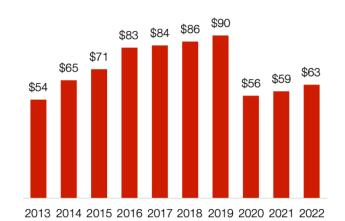




Growth (2022-2023): +8%

Services

(\$ million)



Growth (2021-2022): +6%



Top Goods Export Markets, 2023

1. Mexico	\$669 million
2. Canada	\$444 million
3. China	\$332 million
4. Japan	\$237 million
5. Korea	\$206 million

Top Goods Exports to China, 2023

1. Fruits & tree nuts	\$65 million
2. Navigational & meas. instruments	\$46 million
3. Comm. & serv. industry machinery	\$42 million
4. Communications equipment	\$25 million
5. Industrial machinery	\$22 million

8% of CA-48 global goods exports went to China in 2023

Top Services Export Markets, 2022

1. Ireland	\$237 million
2. Switzerland	\$186 million
3. Canada	\$128 million
4. United Kingdom	\$119 million
10. China	\$63 million

Top Services Exports to China, 2022

1. Royalties from industrial processes	\$25 million
2. Business mgmt. & consulting	\$4.8 million
3. Misc. personal & recreational	\$4.6 million
4. Misc. business, prof. & tech.	
services	\$4.0 million
5. Computer software services	\$3.3 million

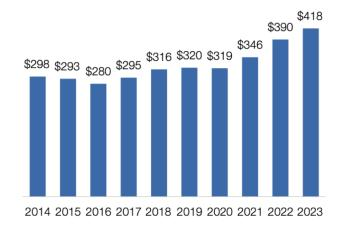
4% of CA-48 global services exports went to China in 2022



California's 49th District **Exports to China**

California's 49th District goods and services exports to China supported 2,240 American jobs in 2022.

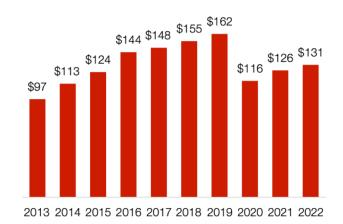
Goods (\$ million)



Growth (2022-2023): +7%

Services

(\$ million)



Growth (2021-2022): +4%



Top Goods Export Markets, 2023

1. Mexico	\$647 million
2. China	\$418 million
3. Canada	\$408 million
4. Japan	\$286 million
5. Korea	\$263 million

Top Goods Exports to China, 2023

1. Navigational & meas. instruments	\$83 million
2. Comm. & serv. industry machinery	\$68 million
3. Medical equipment & supplies	\$50 million
4. Pharmaceuticals & medicines	\$31 million
5. Fruits & tree nuts	\$23 million

10% of CA-49 global goods exports went to China in 2023

Top Services Export Markets, 2022

1. Ireland	\$606 million
2. Switzerland	\$413 million
3. United Kingdom	\$261 million
4. Singapore	\$255 million
10. China	\$131 million

Top Services Exports to China, 2022

1. Royalties from industrial processes	\$47 million
2. Business mgmt. & consulting	\$11 million
3. Software distribution royalties	\$9.7 million
4. Credit-related services	\$9.2 million
5. Misc. personal & recreational	\$8.4 million

3% of CA-49 global services exports went to China in 2022



California's 50th District **Exports to China**

California's 50th District goods and services exports to China supported 3,560 American jobs in 2022.

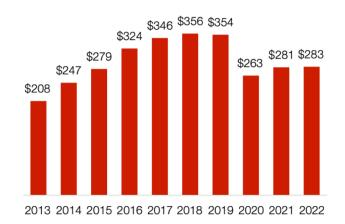
Goods (\$ million)



Change (2022-2023): -2%

Services

(\$ million)



Growth (2021-2022): +1%



Top Goods Export Markets, 2023

	<u>u ,</u>
1. Mexico	\$407 million
2. China	\$328 million
3. Canada	\$320 million
4. Japan	\$265 million
5. United Kingdom	\$245 million

Top Goods Exports to China, 2023

1. Pharmaceuticals & medicines	\$81 million
2. Basic chemicals	\$40 million
3. Navigational & meas. instruments	\$32 million
4. Medical equipment & supplies	\$23 million
5. Fruits & tree nuts	\$23 million

9% of CA-50 global goods exports went to China in 2023

Top Services Export Markets, 2022

1. Ireland	\$640 million
2. Switzerland	\$412 million
3. Singapore	\$312 million
4. United Kingdom	\$294 million
5. China	\$283 million

Top Services Exports to China, 2022

1. Education	\$167 million
2. Royalties from industrial processes	\$28 million
3. Computer software services	\$12 million
4. Business mgmt. & consulting	\$11 million
5. Misc. personal & recreational	\$8.8 million

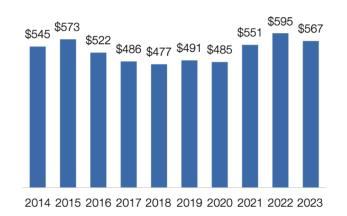
6% of CA-50 global services exports went to China in 2022



California's 51st District **Exports to China**

California's 51st District goods and services exports to China supported 3,690 American jobs in 2022.

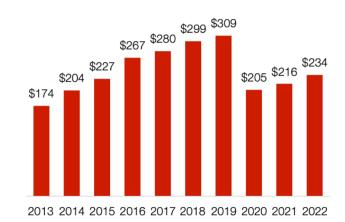
Goods (\$ million)



Change (2022-2023): -5%

Services

(\$ million)



Growth (2021-2022): +8% 1



Top Goods Export Markets, 2023

1. Mexico	\$993 million
2. Canada	\$616 million
3. China	\$567 million
4. Japan	\$489 million
5. Korea	\$357 million

Top Goods Exports to China, 2023

1. Navigational & meas. instruments	\$134 million
2. Pharmaceuticals & medicines	\$57 million
3. Communications equipment	\$56 million
4. Industrial machinery	\$50 million
5. Aerospace products & parts	\$43 million

8% of CA-51 global goods exports went to China in 2023

Top Services Export Markets, 2022

. op oo: 1.000 <u></u>	
1. Ireland	\$912 million
2. Switzerland	\$661 million
3. Singapore	\$423 million
4. United Kingdom	\$374 million
7. China	\$234 million

Top Services Exports to China, 2022

1. Royalties from industrial processes	\$75 million
2. Education	\$47 million
3. Computer software services	\$18 million
4. Business mgmt. & consulting	\$13 million
5. Credit-related services	\$11 million

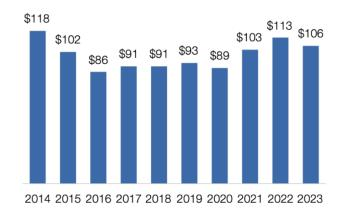
4% of CA-51 global services exports went to China in 2022



California's 52nd District **Exports to China**

California's 52nd District goods and services exports to China supported 760 American jobs in 2022.

Goods (\$ million)



Change (2022-2023): -5%

Top Goods Export Markets, 2023

1. Mexico	\$272 million
2. Canada	\$116 million
3. China	\$106 million
4. Japan	\$79 million
5. Taiwan	\$74 million

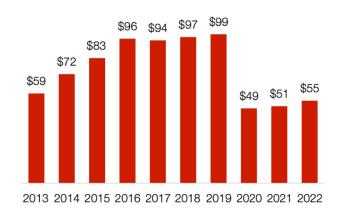
Top Goods Exports to China, 2023

1. Navigational & meas. instruments	\$13 million
2. Industrial machinery	\$12 million
3. Medical equipment & supplies	\$11 million
4. Basic chemicals	\$10 million
5. Engines & turbines	\$9.3 million

8% of CA-52 global goods exports went to China in 2023

Services

(\$ million)



Growth (2021-2022): +7%



Top Services Export Markets, 2022

1. Ireland	\$152 million
2. Switzerland	\$120 million
3. Canada	\$112 million
4. United Kingdom	\$110 million
10. China	\$55 million

Top Services Exports to China, 2022

1. Royalties from industrial processes	\$15 million
2. Misc. freight & port services	\$8.0 million
3. Personal travel & tourism	\$4.5 million
4. Misc. business, prof. & tech.	
services	\$3.6 million
5. Business mamt. & consulting	\$3.3 million

4% of CA-52 global services exports went to China in 2022

