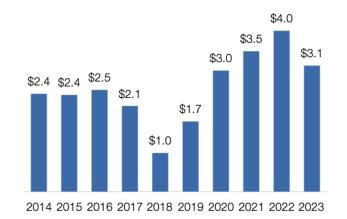
# Iowa's Exports to China

lowa's goods and services exports to China supported 27,570 American jobs in 2022.

# Goods

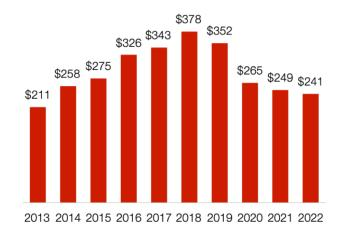
(\$ billion)



Change (2022-2023): -22%

#### Services

(\$ million)



Change (2021-2022): -3%



## Top Goods Export Markets, 2023

1. Canada	\$5.4 billion
2. Mexico	\$3.4 billion
3. China	\$3.1 billion
4. Japan	\$1.3 billion
5. Brazil	\$1.1 billion

## **Top Goods Exports to China, 2023**

	,
1. Oilseeds & grains	\$2.1 billion
2. Meat products	\$376 million
3. Ag. & construction machinery	\$206 million
4. Pharmaceuticals & medicines	\$72 million
5. Basic chemicals	\$60 million

14% of lowa's global goods exports went to China in 2023

## **Top Services Export Markets, 2022**

1. United Kingdom	\$523 million
2. Canada	\$337 million
3. Ireland	\$332 million
4. Switzerland	\$300 million
6. China	\$241 million

# **Top Services Exports to China, 2022**

1. Education	\$81 million
2. Royalties from industrial processes	\$50 million
3. Misc. financial services	\$21 million
4. Misc. personal & recreational	\$16 million
5. Credit-related services	\$15 million

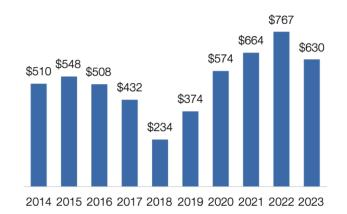
6% of lowa's global services exports went to China in 2022



# Iowa's 1st District **Exports to China**

lowa's 1st District goods and services exports to China supported 5,150 American jobs in 2022.

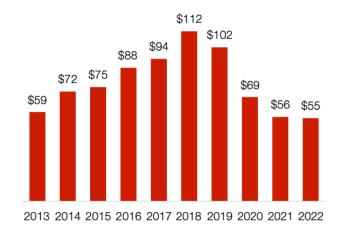
#### Goods (\$ million)



Change (2022-2023): -18% -

# **Services**

(\$ million)



Change (2021-2022): -2%



#### **Top Goods Export Markets, 2023**

1. Canada	\$1.9 billion
2. Mexico	\$816 million
3. China	\$630 million
4. Brazil	\$418 million
5. Germany	\$309 million

## **Top Goods Exports to China, 2023**

1. Oilseeds & grains	\$363 million
2. Ag. & construction machinery	/ \$67 million
3. Meat products	\$55 million
4. Pharmaceuticals & medicines	\$26 million
5. Basic chemicals	\$21 million

10% of IA-1 global goods exports went to China in 2023

## **Top Services Export Markets, 2022**

1. Ireland	\$79 million
2. Switzerland	\$77 million
3. China	\$55 million
4. United Kingdom	\$53 million
5. Canada	\$47 million

# **Top Services Exports to China, 2022**

1. Education	\$24 million
2. Royalties from industrial processes	\$16 million
3. Misc. personal & recreational	\$2.7 million
4. Equip. installation & maintenance	\$2.6 million
5. Trademark royalties	\$2.2 million

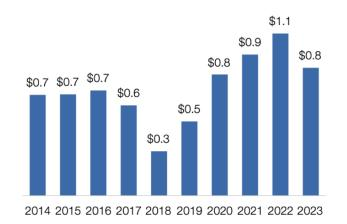
8% of IA-1 global services exports went to China in 2022



# Iowa's 2<sup>nd</sup> District **Exports to China**

lowa's 2<sup>nd</sup> District goods and services exports to China supported 7,270 American jobs in 2022.

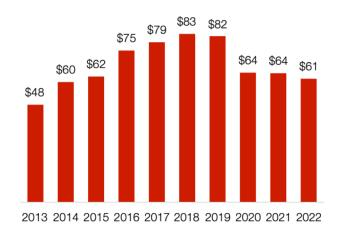
#### Goods (\$ billion)



Change (2022-2023): -21% -

# **Services**

(\$ million)



Change (2021-2022): -4%



## **Top Goods Export Markets, 2023**

1. Canada	\$1.6 billion
2. Mexico	\$1.1 billion
3. China	\$847 million
4. Germany	\$364 million
5. Japan	\$335 million

## **Top Goods Exports to China, 2023**

1. Oilseeds & grains	\$567 million
2. Ag. & construction machinery	\$83 million
3. Meat products	\$71 million
4. Basic chemicals	\$19 million
5 Pharmaceuticals & medicines	\$16 million

13% of IA-2 global goods exports went to China in 2023

#### **Top Services Export Markets, 2022**

1. United Kingdom	\$113 million
2. Ireland	\$100 million
3. Switzerland	\$94 million
4. Canada	\$75 million
6. China	\$61 million

# Top Services Exports to China, 2022

1. Education	\$19 million
2. Royalties from industrial processes	\$18 million
3. Credit-related services	\$3.8 million
4. Misc. personal & recreational	\$3.8 million
5. Misc. financial services	\$2.9 million

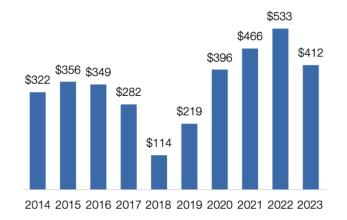
6% of IA-2 global services exports went to China in 2022



# Iowa's 3rd District **Exports to China**

lowa's 3rd District goods and services exports to China supported 3,900 American jobs in 2022.

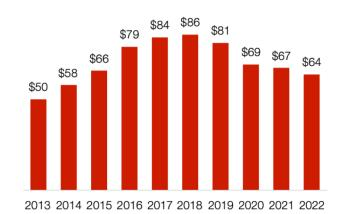
#### Goods (\$ million)



Change (2022-2023): -23% -

#### **Services**

(\$ million)



Change (2021-2022): -5%



#### **Top Goods Export Markets, 2023**

1. Canada	\$535 million
2. Mexico	\$435 million
3. China	\$412 million
4. Japan	\$175 million
5. Germany	\$132 million

#### **Top Goods Exports to China, 2023**

1. Oilseeds & grains	\$296 million
2. Meat products	\$53 million
3. Ag. & construction machinery	\$16 million
4. Aerospace products & parts	\$8.2 million
5. Animal foods	\$4.6 million

16% of IA-3 global goods exports went to China in 2023

#### Top Services Export Markets, 2022

1. United Kingdom	\$303 million
2. Canada	\$169 million
3. Japan	\$140 million
4. Bermuda	\$102 million
10. China	\$64 million

# **Top Services Exports to China, 2022**

1. Misc. financial services	\$14 million
2. Credit-related services	\$10 million
3. Insurance services	\$7.7 million
4. Misc. personal & recreational	\$5.9 million
5. Education	\$5.3 million

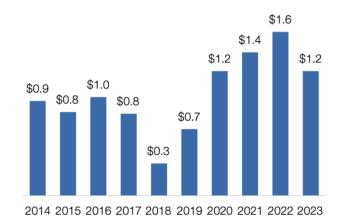
3% of IA-3 global services exports went to China in 2022



# Iowa's 4th District **Exports to China**

Iowa's 4th District goods and services exports to China supported 11,250 American jobs in 2022.

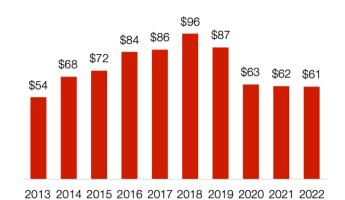
#### Goods (\$ billion)



Change (2022-2023): -24% -

# **Services**

(\$ million)



Change (2021-2022): -1%



#### **Top Goods Export Markets, 2023**

1. Canada	\$1.4 billion
2. China	\$1.2 billion
3. Mexico	\$1.0 billion
4. Japan	\$556 million
5. Germany	\$266 million

#### **Top Goods Exports to China, 2023**

1. Oilseeds & grains	\$891 million
2. Meat products	\$197 million
3. Ag. & construction machinery	\$39 million
4. Pharmaceuticals & medicines	\$27 million
5. Basic chemicals	\$16 million

19% of IA-4 global goods exports went to China in 2023

## Top Services Export Markets, 2022

1. Ireland	\$66 million
2. Switzerland	\$64 million
3. China	\$61 million
4. United Kingdom	\$55 million
5. Canada	\$46 million

# **Top Services Exports to China, 2022**

1. Education	\$32 million
2. Royalties from industrial processes	\$12 million
3. Equip. installation & maintenance	\$3.8 million
4. Misc. personal & recreational	\$3.4 million
5. Trademark royalties	\$2.2 million

8% of IA-4 global services exports went to China in 2022

