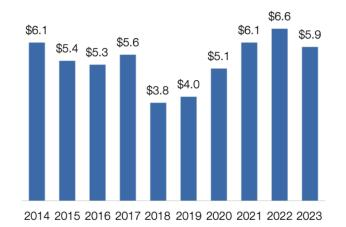
# Illinois' Exports to China

Illinois' goods and services exports to China supported 53,720 American jobs in 2022.

# Goods

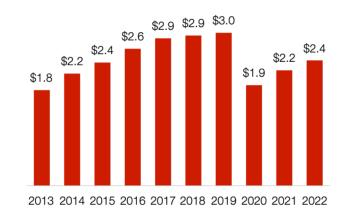
(\$ billion)



Change (2022-2023): -11%

#### Services

(\$ billion)



Growth (2021-2022): +8%



### Top Goods Export Markets, 2023

1. Canada	\$20 billion
2. Mexico	\$13 billion
3. China	\$5.9 billion
4. Germany	\$4.7 billion
5. Australia	\$4.4 billion

## Top Goods Exports to China, 2023

1. Oilseeds & grains		\$2.6 billion
2. Pharmaceuticals 8	& medicines	\$622 million
3. Navigational & me	eas. instruments	\$335 million
4. Meat products		\$207 million
5. Motor vehicle part	S	\$171 million

7% of Illinois' global goods exports went to China in 2023

## **Top Services Export Markets, 2022**

1. United Kingdom	\$3.9 billion
2. Ireland	\$3.7 billion
3. Canada	\$3.3 billion
4. Switzerland	\$2.6 billion
5. China	\$2.4 billion

## Top Services Exports to China, 2022

1. Education	\$666 million
2. Air freight & port services	\$625 million
3. Royalties from industrial processes	\$244 million
4. Business mgmt. & consulting	\$95 million
5. Misc. personal & recreational	\$92 million

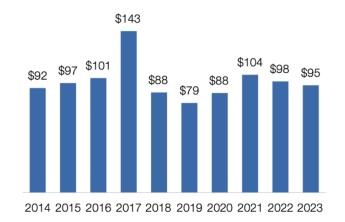
6% of Illinois' global services exports went to China in 2022



# Illinois' 1st District **Exports to China**

Illinois' 1st District goods and services exports to China supported 2,610 American jobs in 2022.

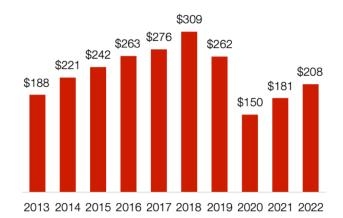
#### Goods (\$ million)



### Change (2022-2023): -4%

# **Services**

(\$ million)



Growth (2021-2022): +15% 1



#### **Top Goods Export Markets, 2023**

1. Canada	\$648 million
2. Mexico	\$286 million
3. Germany	\$127 million
4. China	\$95 million
5. United Kingdom	\$93 million

# **Top Goods Exports to China, 2023**

1. Pharmaceuticals & med	licines	\$16 million
2. Basic chemicals		\$14 million
3. Scrap products		\$6.7 million
4. Misc. general purpose r	machinery	\$6.5 million
5. Soaps, cleaning agents	& toiletries	\$6.1 million

4% of IL-1 global goods exports went to China in 2023

### **Top Services Export Markets, 2022**

1. China	\$208 million
2. United Kingdom	\$201 million
3. Canada	\$180 million
4. India	\$146 million
5. Ireland	\$141 million

# **Top Services Exports to China, 2022**

1. Education	\$163 million
2. Royalties from industrial processes	\$8.4 million
3. Misc. personal & recreational	\$5.0 million
4. Misc. business, prof. & tech.	
services	\$4.4 million
5. Business mgmt. & consulting	\$3.8 million

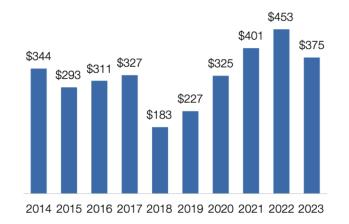
8% of IL-1 global services exports went to China in 2022



# Illinois' 2<sup>nd</sup> District **Exports to China**

Illinois' 2nd District goods and services exports to China supported 3,020 American jobs in 2022.

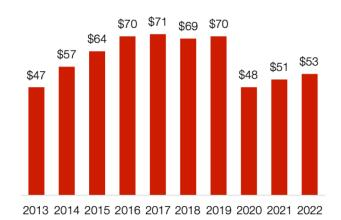
#### Goods (\$ million)



Change (2022-2023): -17% -

### Services

(\$ million)



Growth (2021-2022): +5%



### Top Goods Export Markets, 2023

1. Canada	\$961 million
2. Mexico	\$679 million
3. China	\$375 million
4. Germany	\$230 million
5. Australia	\$185 million

## Top Goods Exports to China, 2023

1. Oilseeds & grains	\$225 million
2. Pharmaceuticals & medicines	\$37 million
3. Basic chemicals	\$16 million
4. Motor vehicle parts	\$12 million
5. Misc. general purpose machinery	\$9.0 million

9% of IL-2 global goods exports went to China in 2023

## Top Services Export Markets, 2022

1. Ireland	\$156 million
2. United Kingdom	\$146 million
3. Canada	\$123 million
4. Switzerland	\$116 million
11. China	\$53 million

# **Top Services Exports to China, 2022**

1. Royalties from industrial processes	\$13 million
2. Education	\$6.8 million
3. Misc. personal & recreational	\$4.3 million
4. Business mgmt. & consulting	\$3.8 million
5. Misc. financial services	\$3.7 million

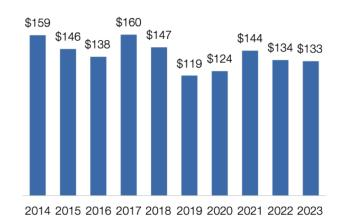
4% of IL-2 global services exports went to China in 2022



# Illinois' 3rd District **Exports to China**

Illinois' 3rd District goods and services exports to China supported 890 American jobs in 2022.

#### Goods (\$ million)



Change (2022-2023): -1% ◆

# Top Goods Export Markets, 2023

	,
1. Canada	\$737 million
2. Mexico	\$493 million
3. Germany	\$148 million
4. China	\$133 million
5. Australia	\$99 million

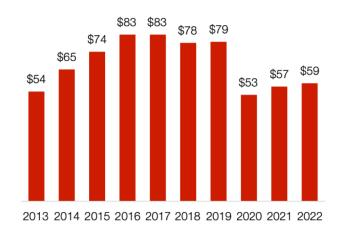
#### Top Goods Exports to China, 2023

1. Navigational & meas. instruments	\$17 million
2. Misc. fabricated metal products	\$11 million
3. Motor vehicle parts	\$11 million
4. Basic chemicals	\$11 million
5. Scrap products	\$8.9 million

5% of IL-3 global goods exports went to China in 2023

#### **Services**

(\$ million)



Growth (2021-2022): +3% 1



### Top Services Export Markets, 2022

1. Ireland	\$189 million
2. Canada	\$162 million
3. United Kingdom	\$158 million
4. Switzerland	\$133 million
11. China	\$59 million

# Top Services Exports to China, 2022

1. Royalties from industrial processes	\$14 million
2. Misc. personal & recreational	\$5.3 million
3. Business mgmt. & consulting	\$5.3 million
4. Education	\$5.1 million
5. Misc. business, prof. & tech.	
services	\$4.2 million

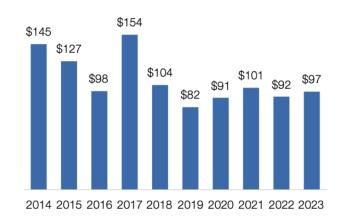
3% of IL-3 global services exports went to China in 2022



# Illinois' 4th District **Exports to China**

Illinois' 4th District goods and services exports to China supported 650 American jobs in 2022.

### Goods (\$ million)



Growth (2022-2023): +6%

## **Top Goods Export Markets, 2023**

1. Canada	\$800 million
2. Mexico	\$336 million
3. Germany	\$102 million
4. China	\$97 million
5. Australia	\$67 million

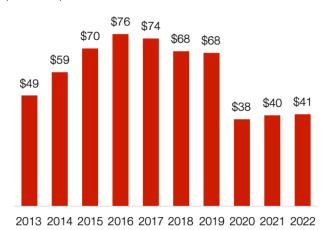
# **Top Goods Exports to China, 2023**

1. Meat products	\$22 million
2. Pharmaceuticals & medicines	\$7.6 million
3. Scrap products	\$6.8 million
4. Electrical equipment	\$6.3 million
5. Navigational & meas. instruments	\$5.8 million

4% of IL-4 global goods exports went to China in 2023

#### **Services**

(\$ million)



Growth (2021-2022): +1%



## **Top Services Export Markets, 2022**

1. United Kingdom	\$158 million
2. Canada	\$143 million
3. Ireland	\$123 million
4. U.K. Caribbean	\$99 million
11. China	\$41 million

# Top Services Exports to China, 2022

1. Misc. financial services	\$4.2 million
2. Misc. personal & recreational	\$3.9 million
3. Royalties from industrial processes	\$3.8 million
4. Business mgmt. & consulting	\$3.8 million
5. Misc. business, prof. & tech.	
services	\$3.8 million

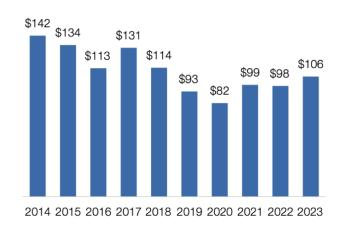
3% of IL-4 global services exports went to China in 2022



# Illinois' 5th District **Exports to China**

Illinois' 5th District goods and services exports to China supported 4,040 American jobs in 2022.

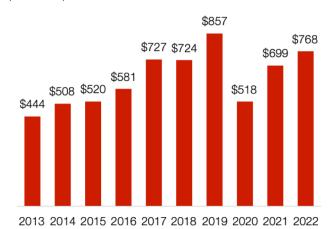
#### Goods (\$ million)



Growth (2022-2023): +8%

# **Services**

(\$ million)



Growth (2021-2022): +10% 1



#### **Top Goods Export Markets, 2023**

1. Canada	\$501 million
2. Mexico	\$294 million
3. Germany	\$147 million
4. China	\$106 million
5. Australia	\$97 million

## **Top Goods Exports to China, 2023**

1. Pharmaceuticals & medicines	\$28 million
2. Navigational & meas. instruments	\$14 million
3. Scrap products	\$10 million
4. Misc. fabricated metal products	\$6.3 million
5. Misc. manufactured commodities	\$4.8 million

5% of IL-5 global goods exports went to China in 2023

## **Top Services Export Markets, 2022**

1. Japan	\$941 million
2. Germany	\$922 million
3. China	\$768 million
4. United Kingdom	\$659 million
5. Korea	\$471 million

# **Top Services Exports to China, 2022**

1. Air freight & port services	\$617 million
2. Misc. freight & port services	\$56 million
3. Business mgmt. & consulting	\$13 million
4. Royalties from industrial processes	\$12 million
5. Misc. personal & recreational	\$9.1 million

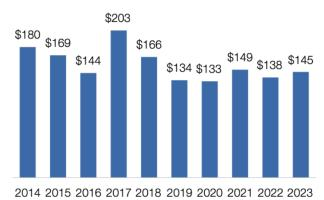
9% of IL-5 global services exports went to China in 2022



# Illinois' 6th District **Exports to China**

Illinois' 6th District goods and services exports to China supported 1,070 American jobs in 2022.

#### Goods (\$ million)



Growth (2022-2023): +5%

# **Top Goods Export Markets, 2023**

1. Canada	\$856 million
2. Mexico	\$526 million
3. Germany	\$189 million
4. China	\$145 million
5. Australia	\$127 million

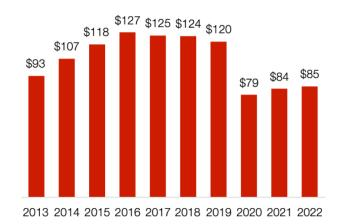
# **Top Goods Exports to China, 2023**

1. Navigational & meas. instruments	\$26 million
2. Pharmaceuticals & medicines	\$14 million
3. Motor vehicle parts	\$13 million
4. Misc. fabricated metal products	\$10 million
5. Electrical equipment & components	\$9.7 million

5% of IL-6 global goods exports went to China in 2023

#### Services

(\$ million)



Growth (2021-2022): +2%



### **Top Services Export Markets, 2022**

1. Ireland	\$297 million
2. United Kingdom	\$281 million
3. Canada	\$253 million
4. Switzerland	\$200 million
11. China	\$85 million

# **Top Services Exports to China, 2022**

1. Royalties from industrial processes	\$13 million
2. Business mgmt. & consulting	\$9.1 million
3. Misc. personal & recreational	\$8.1 million
4. Misc. business, prof. & tech.	
services	\$6.7 million
5. Computer software services	\$5.4 million

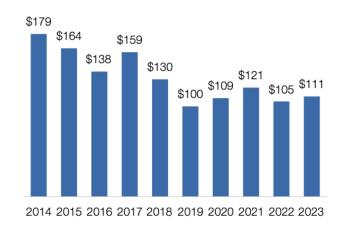
3% of IL-6 global services exports went to China in 2022



# Illinois' 7th District **Exports to China**

Illinois' 7th District goods and services exports to China supported 2,280 American jobs in 2022.

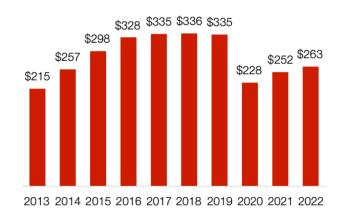
#### Goods (\$ million)



Growth (2022-2023): +6%

# **Services**

(\$ million)



Growth (2021-2022): +5%



#### **Top Goods Export Markets, 2023**

1. Canada	\$695 million
2. Mexico	\$391 million
3. China	\$111 million
4. Germany	\$95 million
5. United Kingdom	\$67 million

# **Top Goods Exports to China, 2023**

1. Meat products	\$26 million
2. Scrap products	\$13 million
3. Navigational & meas. instruments	\$11 million
4. Electrical equipment	\$6.9 million
5. Misc. fabricated metal products	\$5.8 million

5% of IL-7 global goods exports went to China in 2023

## **Top Services Export Markets, 2022**

1. United Kingdom	\$760 million
2. U.K. Caribbean	\$753 million
3. Canada	\$618 million
4. Ireland	\$545 million
7. China	\$263 million

# **Top Services Exports to China, 2022**

1. Education	\$106 million
2. Legal services	\$31 million
3. Business mgmt. & consulting	\$19 million
4. Misc. financial services	\$11 million
5. Securities transactions	\$11 million

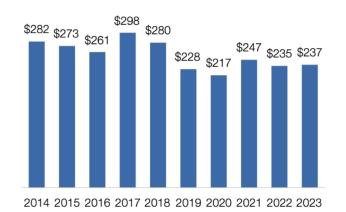
4% of IL-7 global services exports went to China in 2022



# Illinois' 8th District **Exports to China**

Illinois' 8th District goods and services exports to China supported 1,490 American jobs in 2022.

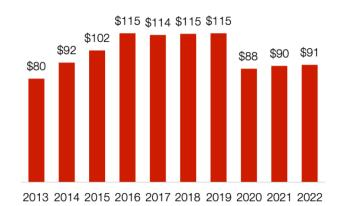
#### Goods (\$ million)



Growth (2022-2023): +1% 1

#### Services

(\$ million)



Growth (2021-2022): +1%



#### **Top Goods Export Markets, 2023**

1. Canada	\$1.3 billion
2. Mexico	\$887 million
3. Germany	\$268 million
4. China	\$237 million
5. Brazil	\$199 million

#### **Top Goods Exports to China, 2023**

1. Navigational & meas. instruments	\$51 million
2. Engines & turbines	\$21 million
3. Misc. fabricated metal products	\$15 million
4. Electrical equipment & components	\$15 million
5. Scrap products	\$11 million

5% of IL-8 global goods exports went to China in 2023

## Top Services Export Markets, 2022

1. Ireland	\$297 million
2. United Kingdom	\$225 million
3. Switzerland	\$223 million
4. Canada	\$219 million
11 China	\$91 million

# Top Services Exports to China, 2022

1. Royalties from industrial processes	\$27 million
2. Business mgmt. & consulting	\$7.5 million
3. Credit-related services	\$6.8 million
4. Misc. business, prof. & tech.	
services	\$6.4 million
5 Misc personal & recreational	\$5.8 million

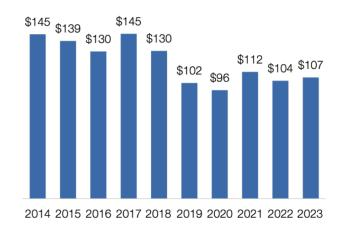
4% of IL-8 global services exports went to China in 2022



# Illinois' 9th District **Exports to China**

Illinois' 9th District goods and services exports to China supported 2,050 American jobs in 2022.

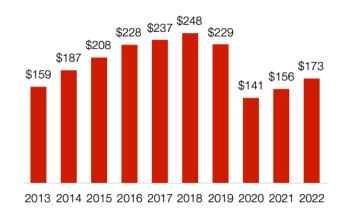
#### Goods (\$ million)



Growth (2022-2023): +3%

### Services

(\$ million)



Growth (2021-2022): +11% 1



#### **Top Goods Export Markets, 2023**

1. Canada	\$676 million
2. Mexico	\$360 million
3. Germany	\$133 million
4. China	\$107 million
5. Brazil	\$84 million

# **Top Goods Exports to China, 2023**

1. Navigational & meas. instruments	\$27 million
2. Scrap products	\$8.9 million
3. Electrical equipment	\$7.0 million
4. Misc. general purpose machinery	\$6.6 million
5. Pharmaceuticals & medicines	\$5.7 million

5% of IL-9 global goods exports went to China in 2023

## **Top Services Export Markets, 2022**

1. United Kingdom	\$303 million
2. Ireland	\$299 million
3. Canada	\$270 million
4. Switzerland	\$189 million
5. China	\$173 million

# **Top Services Exports to China, 2022**

1. Education	\$103 million
2. Business mgmt. & consulting	\$11 million
3. Royalties from industrial processes	\$8.2 million
4. Misc. personal & recreational	\$6.5 million
5. Misc. business, prof. & tech.	
services	\$6.3 million

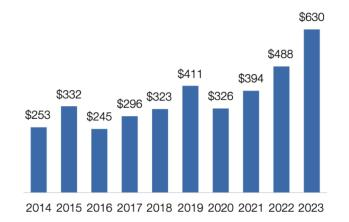
5% of IL-9 global services exports went to China in 2022



# Illinois' 10th District **Exports to China**

Illinois' 10th District goods and services exports to China supported 2,240 American jobs in 2022.

#### Goods (\$ million)



Growth (2022-2023): +29% 1

### **Top Goods Export Markets, 2023**

1. Canada	\$1.5 billion
2. Mexico	\$1.3 billion
3. Germany	\$1.2 billion
4. Australia	\$850 million
6. China	\$630 million

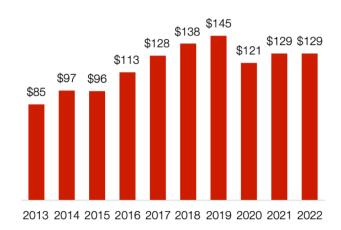
# **Top Goods Exports to China, 2023**

1. Pharmaceuticals & medicines	\$444 million
2. Navigational & meas. instruments	\$46 million
3. Engines & turbines	\$24 million
4. Misc. fabricated metal products	\$16 million
5. Timber & logs	\$15 million

6% of IL-10 global goods exports went to China in 2023

### **Services**

(\$ million)



Growth (2021-2022): 0%

## Top Services Export Markets, 2022

1. Ireland	\$569 million
2. Switzerland	\$435 million
3. Singapore	\$234 million
4. United Kingdom	\$219 million
8 China	\$129 million

# **Top Services Exports to China, 2022**

1. Royalties from industrial processes	\$63 million
2. Credit-related services	\$11 million
3. Business mgmt. & consulting	\$11 million
4. Misc. personal & recreational	\$8.0 million
5. Education	\$6.4 million

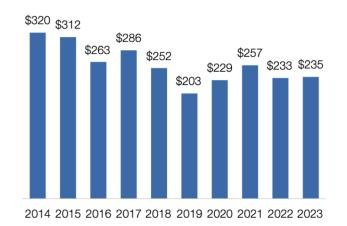
4% of IL-10 global services exports went to China in 2022



# Illinois' 11th District **Exports to China**

Illinois' 11th District goods and services exports to China supported 1,380 American jobs in 2022.

#### Goods (\$ million)



Growth (2022-2023): +1% 1

# **Top Goods Export Markets, 2023**

1. Canada	\$1.4 billion
2. Mexico	\$806 million
3. Germany	\$265 million
4. China	\$235 million
5. United Kingdom	\$210 million

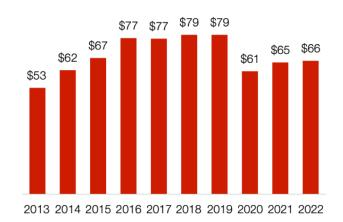
# **Top Goods Exports to China, 2023**

	<u>.,</u>
1. Navigational & meas. instruments	\$29 million
2. Motor vehicle parts	\$20 million
3. Basic chemicals	\$16 million
4. Meat products	\$15 million
5. Misc. general purpose machinery	\$13 million

5% of IL-11 global goods exports went to China in 2023

#### **Services**

(\$ million)



Growth (2021-2022): +1%



#### Top Services Export Markets, 2022

1. Ireland	\$194 million
2. Switzerland	\$153 million
3. United Kingdom	\$138 million
4. Canada	\$133 million
11. China	\$66 million

# Top Services Exports to China, 2022

1. Royalties from industrial processes	\$19 million
2. Misc. personal & recreational	\$7.4 million
3. Misc. business, prof. & tech.	
services	\$5.1 million
4. Business mgmt. & consulting	\$4.4 million
5. Computer software services	\$3.8 million

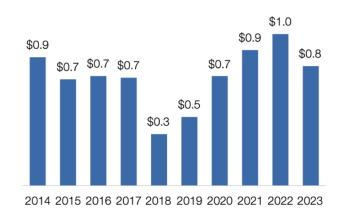
4% of IL-11 global services exports went to China in 2022



# Illinois' 12th District **Exports to China**

Illinois' 12th District goods and services exports to China supported 6,850 American jobs in 2022.

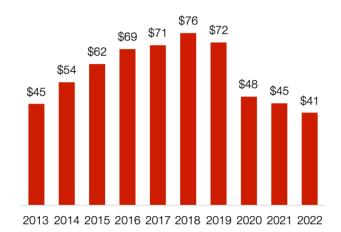
#### Goods (\$ billion)



Change (2022-2023): -21% -

## **Services**

(\$ million)



Change (2021-2022): -9%



#### **Top Goods Export Markets, 2023**

	,
1. Canada	\$1.3 billion
2. Mexico	\$1.2 billion
3. China	\$792 million
4. Germany	\$266 million
5. Japan	\$237 million

### **Top Goods Exports to China, 2023**

1. Oilseeds & grains	\$590 million
2. Motor vehicle parts	\$33 million
3. Timber & logs	\$31 million
4. Navigational & meas. instruments	\$19 million
5. Semiconductors & components	\$9.8 million

13% of IL-12 global goods exports went to China in 2023

## Top Services Export Markets, 2022

1. United Kingdom	\$96 million
2. Canada	\$68 million
3. Ireland	\$54 million
4. U.K. Caribbean	\$54 million
7. China	\$41 million

# **Top Services Exports to China, 2022**

1. Education	\$9.2 million
2. Royalties from industrial processes	\$8.3 million
3. Misc. financial services	\$4.4 million
4. Equip. installation & maintenance	\$3.5 million
5. Misc. personal & recreational	\$2.5 million

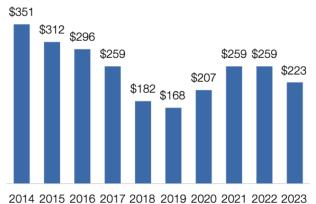
4% of IL-12 global services exports went to China in 2022



# Illinois' 13th District **Exports to China**

Illinois' 13th District goods and services exports to China supported 3,720 American jobs in 2022.

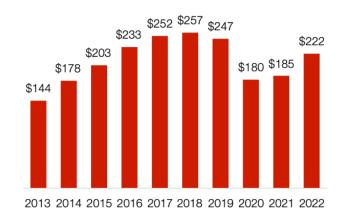
#### Goods (\$ million)



Change (2022-2023): -14% -

# **Services**

(\$ million)



Growth (2021-2022): +20%



# Top Goods Export Markets, 2023

	,
1. Canada	\$1.5 billion
2. Mexico	\$759 million
3. United Kingdom	\$250 million
4. China	\$223 million
5. Australia	\$156 million

# **Top Goods Exports to China, 2023**

1. Oilseeds & grains	\$91 million
2. Animal foods	\$11 million
3. Misc. fabricated metal products	\$11 million
4. Basic chemicals	\$10 million
5. Scrap products	\$9.4 million

5% of IL-13 global goods exports went to China in 2023

### Top Services Export Markets, 2022

1. China	\$222 million
2. India	\$138 million
3. United Kingdom	\$127 million
4. Canada	\$116 million
5. Ireland	\$77 million

# Top Services Exports to China, 2022

1. Education	\$184 million
2. Royalties from industrial processes	\$6.3 million
3. Misc. personal & recreational	\$4.8 million
4. Misc. financial services	\$3.7 million
5. Legal services	\$3.6 million

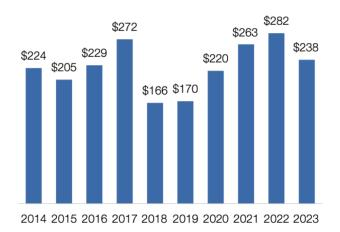
14% of IL-13 global services exports went to China in 2022



# Illinois' 14th District **Exports to China**

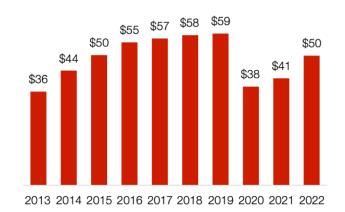
Illinois' 14th District goods and services exports to China supported 1,920 American jobs in 2022.

#### Goods (\$ million)



# **Services**

(\$ million)



Growth (2021-2022): +21% 1



#### Top Goods Export Markets, 2023

	,
1. Canada	\$819 million
2. Mexico	\$528 million
3. China	\$238 million
4. Germany	\$151 million
5. United Kingdom	\$133 million

# **Top Goods Exports to China, 2023**

	<del>-,</del>
1. Oilseeds & grains	\$112 million
2. Basic chemicals	\$19 million
3. Meat products	\$12 million
4. Navigational & meas. instruments	\$8.8 million
5. Engines & turbines	\$8.2 million

8% of IL-14 global goods exports went to China in 2023

## Top Services Export Markets, 2022

1. Canada	\$65 million
2. United Kingdom	\$60 million
3. Ireland	\$53 million
4. Switzerland	\$51 million
5 China	\$50 million

# **Top Services Exports to China, 2022**

1. Education	\$21 million
2. Royalties from industrial processes	\$10 million
3. Misc. personal & recreational	\$3.4 million
4. Misc. financial services	\$2.5 million
5. Equip. installation & maintenance	\$2.2 million

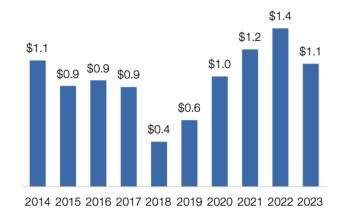
7% of IL-14 global services exports went to China in 2022



# Illinois' 15th District **Exports to China**

Illinois' 15th District goods and services exports to China supported 9,510 American jobs in 2022.

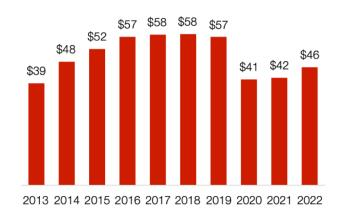
#### Goods (\$ billion)



Change (2022-2023): -22% -

# **Services**

(\$ million)



Growth (2021-2022): +10% 1



#### **Top Goods Export Markets, 2023**

1. Canada	\$1.9 billion
2. Mexico	\$1.6 billion
3. China	\$1.1 billion
4. Australia	\$377 million
5. Japan	\$333 million

# **Top Goods Exports to China, 2023**

1. Oilseeds & grains	\$849 million
2. Meat products	\$31 million
3. Navigational & meas. instruments	\$20 million
4. Motor vehicle parts	\$17 million
5. Animal foods	\$14 million

13% of IL-15 global goods exports went to China in 2023

## Top Services Export Markets, 2022

1. United Kingdom	\$109 million
2. Canada	\$72 million
3. Ireland	\$65 million
4. U.K. Caribbean	\$65 million
7. China	\$46 million

# **Top Services Exports to China, 2022**

1. Education	\$13 million
2. Royalties from industrial processes	\$9.3 million
3. Misc. financial services	\$5.8 million
4. Trademark royalties	\$2.4 million
5. Misc. personal & recreational	\$2.1 million

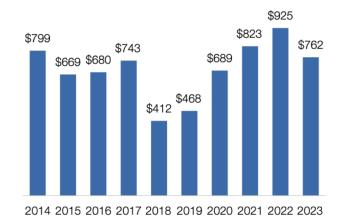
5% of IL-15 global services exports went to China in 2022



# Illinois' 16th District **Exports to China**

Illinois' 16th District goods and services exports to China supported 5,990 American jobs in 2022.

## Goods (\$ million)



Change (2022-2023): -18% -

Top Goods Export Markets, 2023		
1. Canada	\$2.3 billion	
2. Mexico	\$1.4 billion	
3. China	\$762 million	
4. Australia	\$594 million	
5. Germany	\$389 million	

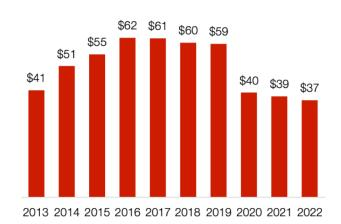
# **Top Goods Exports to China, 2023**

	<u>,                                    </u>
1. Oilseeds & grains	\$470 million
2. Misc. general purpose machinery	\$38 million
3. Motor vehicle parts	\$33 million
4. Navigational & meas. instruments	\$27 million
5. Basic chemicals	\$24 million

9% of IL-16 global goods exports went to China in 2023

#### **Services**

(\$ million)



Change (2021-2022): -4%



#### **Top Services Export Markets, 2022**

1. United Kingdom	\$76 million
2. Ireland	\$71 million
3. Switzerland	\$70 million
4. Canada	\$63 million
6. China	\$37 million

# **Top Services Exports to China, 2022**

1. Royalties from industrial processes	\$13 million
2. Misc. personal & recreational	\$4.0 million
3. Equip. installation & maintenance	\$3.4 million
4. Trademark royalties	\$2.2 million
5. Misc. business, prof. & tech.	
services	\$2.1 million

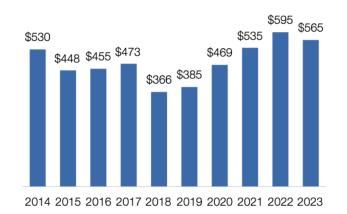
5% of IL-16 global services exports went to China in 2022



# Illinois' 17th District **Exports to China**

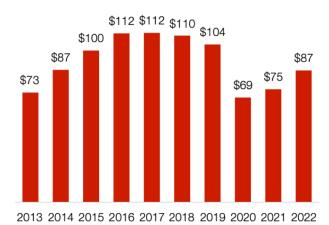
Illinois' 17th District goods and services exports to China supported 4,020 American jobs in 2022.

#### Goods (\$ million)



Change (2022-2023): -5%

# **Services** (\$ million)



Growth (2021-2022): +17% 1



#### Top Goods Export Markets, 2023

1. Canada	\$2.5 billion
2. Mexico	\$1.2 billion
3. Australia	\$938 million
4. China	\$565 million
5. Germany	\$474 million

# Top Goods Exports to China, 2023

	- ,
1. Oilseeds & grains	\$204 million
2. Aerospace products & parts	\$49 million
3. Meat products	\$47 million
4. Engines & turbines	\$47 million
5. Ag. & construction machinery	\$37 million

6% of IL-17 global goods exports went to China in 2023

## Top Services Export Markets, 2022

1. Canada	\$236 million
2. United Kingdom	\$171 million
3. Germany	\$120 million
4. Ireland	\$115 million
6. China	\$87 million

# **Top Services Exports to China, 2022**

1. Education	\$30 million
2. Royalties from industrial processes	\$10 million
3. Air freight & port services	\$8.5 million
4. Equip. installation & maintenance	\$4.9 million
5. Misc. financial services	\$4.5 million

5% of IL-17 global services exports went to China in 2022

